

Identity, relationship and distribution of the poorly known Cousinia elata (Asteraceae, Cardueae)

Author: Mehregan, Iraj Source: Willdenowia, 39(1) : 83-87 Published By: Botanic Garden and Botanical Museum Berlin (BGBM) URL: https://doi.org/10.3372/wi.39.39109

BioOne Complete (complete.BioOne.org) is a full-text database of 200 subscribed and open-access titles in the biological, ecological, and environmental sciences published by nonprofit societies, associations, museums, institutions, and presses.

Your use of this PDF, the BioOne Complete website, and all posted and associated content indicates your acceptance of BioOne's Terms of Use, available at <u>www.bioone.org/terms-of-use</u>.

Usage of BioOne Complete content is strictly limited to personal, educational, and non - commercial use. Commercial inquiries or rights and permissions requests should be directed to the individual publisher as copyright holder.

BioOne sees sustainable scholarly publishing as an inherently collaborative enterprise connecting authors, nonprofit publishers, academic institutions, research libraries, and research funders in the common goal of maximizing access to critical research.

IRAJ MEHREGAN¹

Identity, relationship and distribution of the poorly known *Cousinia elata (Asteraceae, Cardueae)*

Abstract

Mehregan I.: Identity, relationship and distribution of the poorly known *Cousinia elata (Asteraceae, Cardueae)*. – Willdenowia 39: 83-87. – Online ISSN 1868-6397; © 2009 BGBM Berlin-Dahlem. doi:10.3372/wi.39.39109 (available via http://dx.doi.org/)

Cousinia elata has been known from only two collections, and its relationship to the major subgroups of the genus has been entirely unclear. It is shown that *C. meshhedensis* must be included in *C. elata*, that *C. elata* is actually widely distributed in NNE and NE Iran, and, based on chromosome number, flower and pollen morphology, that it is a member of *Cousinia* s.str. (*C.* subg. *Cousinia*). Within *Cousinia* s.str., *C. elata* is most closely related to species traditionally classified as *C.* sect. *Platyacanthae*, based on a Bayesian ITS sequence analysis. The name *C. elata* and its synonyms *C. meshhedensis* and *C. strictissima* are lectotypified and an amended description of the species and a map of its distribution are provided.

Additional key words: Compositae, Cousinia subg. Cousinia, Cousinia sect. Platyacanthae, taxonomy, Iran

Introduction

A comparative analysis of the regional accounts of Cousinia by Rechinger (1953, 1972, 1979) and Tscherneva (1962, 1988) shows that the genus contains approximately 630 species grouped into three subgenera with c. 70 sections (Mehregan & Kadereit 2009). Cousinia thus is one of the largest genera of Compositae and among the 50 largest genera of flowering plants (Frodin 2004). However, the treatments by Rechinger and Tscherneva were prepared separately and are mainly based on material from two different geographical regions. Accordingly, the exact number of species in Cousinia is quite obscure, and a comprehensive study of the entire genus urgently needed. This is also evident from revision of C. subg. Cousinia sect. Cynaroideae (Mehregan & Kadereit 2008), where the number of species has been reduced from 110 to 31 plus eight subspecies.

Based on molecular studies, *Cousinia* together with *Arctium* L., *Hypacanthium* Juz. and *Schmalhausenia* C. Winkl. belongs to the monophyletic '*Arctium-Cousinia* complex' (Susanna & al. 2003a). Most recent molecular studies of this complex, supported by morphological characters, showed its clear subdivision into two groups. These are (1) the arctioid group including *Arc*-

tium L., Hypacanthium Juz., Schmalhausenia C. Winkl. and Cousinia subg. Cynaroides and subg. Hypacanthodes (2n = 2x = 36; pollen grains of the 'Arctiastrum pollen type'; ring of sweeping hairs at the articulation of the base of the stylar apex present (except Schmalhausenia)), and (2) the cousinioid group with only Cousinia subg. Cousinia (= Cousinia s.str.; 2n = 2x = 18, 20,22, 24, 26; pollen grains of the 'Cousinia type'; sweeping hairs scattered on stylar branches; Duistermaat 1996; Susanna & al. 2003a, b; Ghaffari & al. 2006; López-Vinyallonga & al. 2009).

Cousinia elata was described by Boissier & Buhse (1860) from the Neka valley in the Elburz Mts in N Iran. A survey of the taxonomic treatment of *C. elata* in the 19th century shows that most authors placed the species in sections that today are known to be part of *Cousinia* s.str. (Table 1). Rechinger (1972) did not study the type collection of *C. elata* and did not place the species in his sectional classification of *Cousinia*. Tscherneva (1974, 1983), in contrast, transferred the species to *Hypacanthium* (arctioid group, *C.* sub. *Cynaroides*) with the new combination *H. elatum* (Boiss. & Buhse) Tscherneva. *C. elata* is only known from two collections from NNE

¹ Department of Biology, Faculty of Basic Sciences, Islamic Azad University, Tehran Science and Research Branch, Poonak, Tehran, Iran; e-mail: iraj@daad-alumni.de




Fig. 1. Comparison of the illustration of *Cousinia elata* by Buhse (1899) with herbarium material – A: part of original illustration by Buhse (1899); B-C: herbarium sheet (*Buhse 1046/5*, P) with two specimens. – Scale bar: 5 cm.

Iran. Jalili & Jamzad (1999) did not specify the conservation status of the species because of the lack of data. In this paper I attempt to clarify the identity, relationship and geographical distribution of *C. elata*.

Material and methods

Both the literature and the available herbarium material were studied to typify the name *Cousinia elata*. Herbarium material matching the description of *C. elata* and of other species of *Cousinia* similar to *C. elata* was studied morphologically. Pollen grains were studied using light microscopy.

In order to identify the closest relatives of *Cousinia elata*, a Bayesian analysis of ITS sequences of 214 taxa was performed. Material and methods for this Bayesian analysis as well as the resulting cladogram are given in a separate paper (Mehregan & Kadereit 2009).

Results and discussion

The type collection of *Cousinia elata* was made by Buhse in NNE Iran ("Albursgebirge im Nikathal bei Radkan, Juli 1848, *Buhse No. 1046/5*", Boissier & Buhse 1860). Bunge (1865) cited two collections as belonging to *C. elata*. These were the above type collection and material collected by Bunge himself at Shahroud (NNE Iran). Later on, these two collections were cited as the only known material of *C. elata* (Boissier 1875; Winkler 1892, 1897; Rechinger 1972). The specimens of the type collection in Boissier's herbarium (G-BOIS) is suitable as the lectotype. In the Paris herbarium (P), a further specimen was found that clearly matches both the description of *C. elata* by Boissier & Buhse (1860) and the illustration of *C. elata* by Buhse (1899) (Fig. 1). I also found a specimen of Bunge's collection in P.

Comparing this material with other material of the genus, I found that a good number of herbarium specimens, most of them collected recently, clearly match the description of *Cousinia elata*, and that the species is actually widely distributed in NNE and NE Iran (Fig. 3). Most of this material was identified as *C. meshhedensis* Bornm. & Rech. f. (in Rechinger 1940), which was first published based on material collected by Rechinger at Robat-Sefid (NE Iran). Morphological analysis of mate-

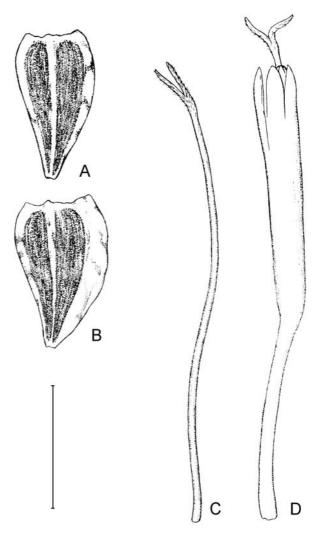


Fig. 2. Achene and flower morphology of *Cousinia elata* – A-B: ridged and winged achenes; C: style with hairs scattered on stylar branches; D: flower. – Scale bar: 5 mm.

rial belonging to *C. meshhedensis* clearly shows that this species falls within the variation of *C. elata* and cannot be regarded as a separate species. The same result was obtained for *C. strictissima* Rech. f. collected at Mt Shahvar in NNE Iran, not far from the type locality of *C. elata*. In fact, *C. strictissima* was correctly placed in synonymy with *C. meshhedensis* already by Rechinger (1979).

Table 1.	Taxonomic	history of	Cousinia	elata.

Binomial	Subgenus (present concept)	Section	Reference	
Cousinia elata	_	_	Boissier & Buhse 1860	
Cousinia elata	Cousinia	Sphaerocephalae Bunge	Bunge 1865	
Cousinia elata	Cousinia	Alpinae Bunge	Boissier 1875	
Cousinia elata	Cousinia	Odontocarpae C. Winkl.	Winkler 1892, 1897; Buhse 1899	
Cousinia elata	_	_	Rechinger 1972	
Hypacanthium elatum	Cynaroides	-	Tscherneva 1974	
Cousinia elata	Cousinia	Platyacanthae Rech. f.	present study	

Cousinia elata clearly has all major diagnostic characters of the cousinioid group. Pollen grains are oblong and smooth (*Cousinia* type of *C*. subg. *Cousinia*), its chromosome number is 2n= 2x = 26 (Ghaffari & al. 2006 for *C. meshhedensis*), and sweeping hairs are scattered on the stylar branches (Fig. 2).

The results of our molecular analysis support these morphological and karyological findings. The species clearly falls into the "cousinioid clade" in our Bayesian analysis of ITS sequences of 214 taxa (Mehregan & Kadereit 2009). This clearly shows that the transfer of *C*. *elata* into *Hypacanthium*, a genus of the arctioid group, by Tscherneva (1974), is in-

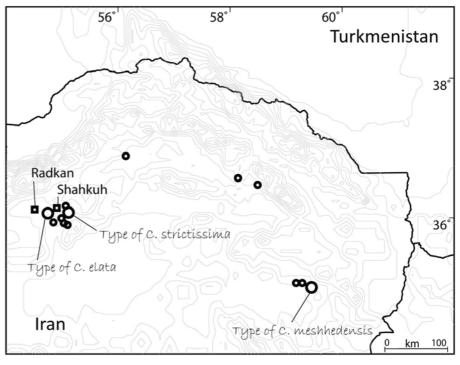


Fig. 3. Geographical distribution of *Cousinia elata*. The type localities of *C. elata, C. meshhedensis* and *C. strictissima* are marked by larger circles.

correct. The molecular analysis also shows that C. elata together with C. eriophylla and C. rechingerorum (both of C. sect. Platyacanthae) form a monophyletic clade with a posterior probability of 1.00 (Mehregan & Kadereit 2009: 41, fig. 3, right column). C. sect. Platyacanthae is a small section endemic to NE Iran and has synapomorphies also found in C. elata: plants are suffruticose-caespitose and lateral capitula overtop the capitulum of the main axis (Rechinger 1972). Therefore, I place C. elata in C. sect. Platyacanthae (Table 1). It should be clear, however, that, following the molecular analysis of the 'Arctium-Cousinia complex' by López-Vinyallonga & al. (2009), the present sectional classification of Cousinia s.str. is highly artificial. A synonymy, an amended description of the species as well as a map of its geographical distribution are given:

Cousinia elata Boiss. & Buhse in Nouv. Mém. Soc. Imp. Naturalistes Moscou 12: 126. 1860 \equiv *Hypacanthium elatum* (Boiss. & Buhse) Tscherneva in Bot. Zhurn. (Moscow & Leningrad) 59: 188. 1974. – Lectotype (designated here): [Iran, NNE, Elburz Mts, in valley Neka, near Radkan] "Albursgebirge im Nikathal bei Radkann", 7. 1848, *Buhse 1046/5* (G-BOIS!; isolectotype: P!).

= Cousinia meshhedensis Bornm. & Rech. f. in Repert. Spec. Nov. Regni Veg. 48: 144. 1940. – Lectotype (designated here): Iran, NE, prov. Khorassan, inter Meschhed (Mashhad) et Turbat-e Haidari, in tractu boreali montium inter Robat-Safid et Turbat-e Haidari, 10.-11.7.1937, *Rechinger 1567* (W!; isolectotypes: B!, K!).

= *Cousinia strictissima* Rech. f. in Ann. Naturhist. Mus. Wien 57: 80. 1950. – Lectotype (designated here): Iran, NNE, in declivibus australibus montium Shahvar supra Nokarman (Nigarman) versus casas pastorales Dihi, 24.7.1948, 2200-2400 m, *Rechinger 5950* (W!; isolectotypes: B!, K!, M!).

Plants suffrutescent, caespitose, up to 60 cm high. Leaves rigid and leathery, araneose-tomentose on both sides; basal leaves rosulate, up to 30 × 5 cm, lanceolate, coarsely pinnately lobed to pinnatisect, gradually attenuate into petiole; cauline leaves smaller and less divided towards the apex. Stems branched above to form a corymbose synflorescence. Capitula with 20-50 flowers, 2.5-5.5 cm broad including phyllaries. *Phyllaries* 30-45, middle ones \pm spreading, their free part often \pm constricted at base and expanded above into a cordate, ovate to lanceolate appendage of $10-30 \times 5-9$ mm, attenuate into a long spine at apex. *Receptacular bristles* smooth. Corolla purple, 15-20 mm long; anthers concolorous or pale. Achenes 5-6.5 mm long, asymmetrically 4-ridged or 4-win- ged. Chromosome number: 2n = 2x = 26. Flowering June to August. - Fig. 1-2.

Additional specimens seen. — IRAN: Shahpasand to Bojnourd, N of Robat-e Qareh-Bil to Almeh, 7.6.1975, 1200-1300 m, Termé 32234 = 34040-E (IRAN); prov. Semnan, Damghan towards Shahrud, Tazreh (30 km N of Mehmandoust), 28.7.1975, Moussavi & Karavar 9095 = 33820-E (IRAN); 60 km N of Damghan on way to Kalateh, 24.6.1973, 1900 m, Andersen & Jensen 7232 (E); Shahrud, Tash, 30.7.1975, 2400-2600 m, Moussavi & Karavar 9098 = 33807-E (IRAN); near Shahrud, 5.1858, Bunge & Bienert s.n. (P); Shahrud to Bastam, Mojen, 7 km from Shahkuh to Mojen, 11.8.1988, 2450 m, Moussavi & al. 9099 (IRAN); in declivibus australibus montium Shahvar supra Nokarman (Nigarman) versus casas pastorales Dihi, 24.7.1948, 2200-2400 m, Rechinger 5950 (B, M, K, W); NE, prov. Khorassan, Esferaien, N slopes of Shah-Djahan mnts., after Noshirevan, supra Denj, 11.6.2002, 1470-1630 m, Mehregan 46 (herb. Faculty of Farmacy, Mashhad, Iran); inter Khargh and Ghouchan, Birak, 11.6. 2002, 1740-1975 m, Mehregan 45 (herb. Faculty of Farmacy, Mashhad, Iran); Mashhad to Torbat-e Heydarieh, in tractu boreali montium inter Robat-Safid & Turbat-e Haidari, 10.-11.7.1937, Rechinger 1567 (B, K, W); Robat-Sang to Kadkan, Bors, 19.6.2002, 1750-1850 m, Djavadi & Sadeghi 43469 (IRAN); between Kadkan and Esfiz, 24.5.2002, 1950 m, Mehregan 16 (herb. Faculty of Farmacy, Mashhad, Iran).

Acknowledgements

This work was supported by the Deutscher Akademischer Auslandsdienst (DAAD; Ph.D. grant to Iraj Mehregan). I acknowledge the staff of the herbaria B, G, IRAN, P and W for access to their collections or the loan of material. I am also grateful to J. W. Kadereit (Mainz) for help in preparing this manuscript, and N. Kilian, M. Mirtadzadini and G. Wagenitz for their helpful comments on a previous version of this paper.

References

Boissier E. 1875: Flora orientalis **3.** – Geneva.

- Boissier E. & Buhse F. 1860: Aufzählung der auf einer Reise durch Transkaukasien und Persien gesammelten Pflanzen. – Nouv. Mém. Soc. Imp. Naturalistes Moscou **12**.
- Buhse F. 1899: Flora des Alburs und der Kaspischen Südküste. Bisherige Forschungsergebnisse aus diesem Gebiet. – Arbeiten Naturforscher-Vereins Riga, ser. 2, **8.**
- Bunge A. von 1865: Übersichtliche Zusammenstellung der Arten der Gattung *Cousinia* Cass. – Mém. Acad. Imp. Sci. Saint Pétersbourg, ser. 7, 9: 1-56.
- Duistermaat H. 1996: Monograph of Arctium L. (Asteraceae). Generic delimitation (including Cousinia Cass. p. p.), revision of the species, pollen morphology and hybrids. Gorteria 3: 1-143.
- Frodin D. G. 2004: History and concepts of big plant genera. Taxon **53:** 753-776. [CrossRef]
- Ghaffari S. M., Garcia-Jacas N. & Susanna A. 2006: New chromosome counts in the genus *Cousinia* (*Asteraceae*) from Iran. – Bot. J. Linn. Soc. **151**: 411-419. [CrossRef]
- Jalili A. & Jamzad Z. 1999: Red Data Book of Iran. A preliminary survey of endemic, rare and endangered plant species in Iran. Tehran.

- López-Vinyallonga S., Mehregan I., Garcia-Jacas N., Tscherneva O., Susanna A. & Kadereit J. W. 2009: Phylogeny and evolution of the *Arctium-Cousinia* complex (*Compositae*, *Cardueae-Carduinae*). – Taxon 58: 153-171.
- Mehregan I. & Kadereit J. W. 2008: Taxonomic revision of *Cousinia* sect. *Cynaroideae* (Asteraceae, Cardueae). – Willdenowia 38: 293-362. [CrossRef]
- Mehregan I. & Kadereit J. W. 2009: The role of hybridization in the evolution of *Cousinia* s.str. (*Asteraceae*, *Cardueae*). – Willdenowia **39:** 35-47. [CrossRef]
- Rechinger K. H. 1940: Plantae novae iranicae II. Feddes Repert. Spec. Nov. Regni Veg. 48: 121-168.
- Rechinger K. H. 1953: *Cousinia*-Studien. Österr. Bot. Z. **100:** 437-477. [CrossRef]
- Rechinger K. H. 1972: Compositae-Cynareae I. Cousinia. – In: Rechinger K. H. (ed.), Flora iranica 90. – Graz.
- Rechinger K. H. 1979: Compositae-Cynareae III. Cousinia. – Pp. 108-153 in: Rechinger K. H. (ed.), Flora iranica 139. – Graz.
- Susanna A., Garcia-Jacas N., Vilatersana R. & Garnatje T. 2003a: Generic boundaries and evolution of characters in the *Arctium* group: a nuclear and chloroplast DNA analysis. – Collect. Bot. (Barcelona) 26: 102-118.
- Susanna A., Garcia-Jacas N., Vilatersana R., Garnatje Vallès J. & Ghaffari S. M. 2003b: New chromosome counts in the genus *Cousinia* and the related genus *Schmalhausenia (Asteraceae, Cardueae)*. – Bot. J. Linn. Soc. **143**: 411-418. [CrossRef]
- Tscherneva O. V. [Cherneva O. V.] 1962: *Cousinia*. Pp. 108-357 in: Shishkin B. K. & Bobrov E. G. (ed.), Flora SSSR **27.** – Moscow & Leningrad.
- Tscherneva O. V. [Cherneva O. V.] 1974: Kratki analis geograficheskogo rasprostraneniya vidov roda *Cousinia* Cass. [Brief analysis of *Cousinia* Cass. species geographical distribution]. – Bot. Zhurn. (Moscow & Leningrad) **59:** 183-191.
- Tscherneva O. V. [Cherneva O. V.] 1983: Rod Hypacanthium (Asteraceae) i ego predstaviteli v srednei Asii [The genus Hyacanthium (Asteraceae) and its representatives in middle Asia]. – Bot. Zhurn. (Moscow & Leningrad) 68: 632-635.
- Tscherneva O. V. [Cherneva O. V.] 1988: Novye nadvidovye taksony roda *Cousinia (Asteraceae)* [New supraspecific taxa of the genus *Cousinia (Asteraceae)*]. – Bot. Zhurn. (Moscow & Leningrad) 73: 594-597.
- Winkler C. 1892: Synopsis specierum generis Cousiniae. – Trudy Imp. S.-Peterburgsk. Bot. Sada 12: 181-286.
- Winkler C. 1897: Mantissa synopsis specierum generis *Cousiniae*. – Trudy Imp. S.-Peterburgsk. Bot. Sada 14: 187-243.