

# Comparison of Lures Loaded with Codlemone and Pear Ester for Capturing Codling Moths, Cydia pomonella, in Apple and Pear Orchards using Mating Disruption

Authors: Fernández, D.E., Cichón, L., Garrido, S., Ribes-Dasi, M., and Avilla, J.

Source: Journal of Insect Science, 10(139): 1-12

Published By: Entomological Society of America

URL: https://doi.org/10.1673/031.010.13901

BioOne Complete (complete.BioOne.org) is a full-text database of 200 subscribed and open-access titles in the biological, ecological, and environmental sciences published by nonprofit societies, associations, museums, institutions, and presses.

Your use of this PDF, the BioOne Complete website, and all posted and associated content indicates your acceptance of BioOne's Terms of Use, available at <u>www.bioone.org/terms-of-use</u>.

Usage of BioOne Complete content is strictly limited to personal, educational, and non - commercial use. Commercial inquiries or rights and permissions requests should be directed to the individual publisher as copyright holder.

BioOne sees sustainable scholarly publishing as an inherently collaborative enterprise connecting authors, nonprofit publishers, academic institutions, research libraries, and research funders in the common goal of maximizing access to critical research.



## Comparison of lures loaded with codlemone and pear ester for capturing codling moths, *Cydia pomonella*, in apple and pear orchards using mating disruption

D.E. Fernández<sup>1\*</sup>, L. Cichón<sup>1</sup>, S. Garrido<sup>1</sup>, M. Ribes-Dasi<sup>2</sup> and J. Avilla<sup>2</sup>

<sup>1</sup>INTA Alto Valle. Ruta Nac. 22, Km 1190, General Roca, Río Negro, Argentina <sup>2</sup>Centro UDL-IRTA de R+D, Universidad de Lleida, Rovira Roure 191, 25198, Lleida, Spain

## Abstract

Studies were conducted in apple, Malus domestica Borkhausen and pear, Pyrus communis L. (Rosales: Rosaceae), orchards to evaluate the attractiveness of grey halobutyl septa loaded with 1 (L2) and 10 (Mega) mg of codlemone, 8E,10E-dodecadien-1-ol, 3 mg of pear ester, ethyl (E,Z)-2,4-decadienoate (DA2313), and 3 mg of pear ester plus 3 mg of codlemone (Combo) to adult codling moth, Cydia pomonella (L.) (Lepidoptera: Tortricidae). All studies were conducted in orchards treated with pheromone mating disruption. All four lures were tested on diamondshaped sticky traps placed in 60 plots of apple and 40 plots of pears in 2003/04, and in 62 plots of apples and 30 of pears in 2004-05. Combo lures attracted significantly more moths (males + females) than all the others in both years. Comparisons among flights showed significant differences mainly for flight 1 and 2, but not always for flight 3. Mega lures provided no significant improvement compared with L2 lures during both seasons regarding the total number of moths. Combo and DA2313 lures attracted fewer females than males during the whole season. For most sample dates, more virgin than mated females were attracted to Combo lures, except during the third flight, and the overall ratio was 60:40, although the difference was not statistically significant. We conclude that the Combo lures are better indicators of codling moth activity in pheromone treated orchards, regardless of pest population level, when compared with similar lures containing codlemone or pear ester alone.

Key words: traps, kairomone, monitoring, female capture Abbreviations: Combo, pear ester plus codlemone; ha, hectare Correspondence: \* dfernandez@correo.inta.gov.ar Associate Editor: Tugrul Giray was editor of this paper. Received: 6 April 2009, Accepted: 25 March 2010 Copyright : This is an open access paper. We use the Creative Commons Attribution 3.0 license that permits unrestricted use, provided that the paper is properly attributed. ISSN: 1536-2442 | Vol. 10, Number 139

#### Cite this paper as:

Fernández DE, Cichon L, Garrido S, Ribes-Dasi M, Avilla J. 2010. Comparison of lures loaded with codlemone and pear ester for capturing codling moths, *Cydia pomonella*, in apple and pear orchards using mating disruption. *Journal of Insect Science* 10:139 available online: insectscience.org/10.139

## Introduction

The codling moth, Cydia pomonella (L.) (Lepidoptera: Tortricidae), is an important pest of apple, Malus domestica Borkhausen, and pear, Pvrus communis L. (Rosales: Rosaceae) orchards worldwide. It is also the key pest in 40,000 ha of pome fruit orchards in the upper valley of Río Negro and Neuquén, Argentina. In this area C. pomonella has three generations per year from September to March. A phenology model for the pest based on degree-days (DD) was implemented in 1989, based on a lower threshold of 10° C and a biofix start (August 1<sup>st</sup>). The first flight started at the end of September (70 DD), and ended in mid December (800 DD). The second flight occurred from mid December (750 DD) to mid February (1,300 DD), and the third flight overlaped the second one starting in February (1,200 DD) and ending in March (2,000 DD).

From its discovery and synthesis, the main component of the codling moth pheromone, 8E,10E-dodecadien-1-ol, codlemone (Roelofs et al. 1971), has been widely used for (Howell and Quist monitoring 1980: Charmillot 1980; Riedl et al. 1986) and, during the last two decades, for implementing pheromone-based mating disruption control programs in many countries (Charmillot 1990; Gut and Brunner 1996; Bosch et al. 1998; Cichón and Fernández 1999: Witzgall et al. 2008). Mating disruption control strategies have two main constraints in order to be successful: the need for low population levels (Moffit and Westigard 1984; Vickers and Rothschild 1991), and the need for a reliable monitoring system (Gut and Brunner 1996).

High population levels can be reduced by management programs that include sanitation

combined with the use of conventional or biological insecticides. However, monitoring a pheromone-treated orchard with traps baited with a pheromone lure leads to a generally not reliable monitoring system. Furthermore, damage risk depends mostly upon female activity and distribution, and male capture using codlemone only allows for an indirect estimation of female occurrence (Howell 1991). The discovery of new compounds that replace or complement codlemone and also attract codling moth females has been reported in recent years (Light et al. 2001; Hern and Dorn 2002; Ansebo et al. 2004; Coracini et al. 2004; Casado et al. 2006). One of them, known as "pear ester" [(2E, 4Z) ethyl decadienonate], is now available and is being used world-wide (Ioriatti et al. 2003; Il'ichev 2004; Knight et al. 2005a). In this study, we compared different lures loaded with codlemone, pear ester and a combination of both compounds, in order to assess their effectiveness in orchards treated with pheromone-based mating disruption.

### **Materials and Methods**

Studies were conducted in 2003/04 and 2004/05 in one hundred apple ('Delicious', 'Granny Smith', and 'Gala') and pear ('Bartlett', 'D'Anjou, and Packham Triumph') plots that totaled 200 ha. The plots were part of 15 contiguous orchards forming a rectangle of 2,000 m by 1,000 m. Previous harvest damage from codling moth in the test area averaged 4-6%. In 2003 these orchards started a Codling Moth Control Areawide Project (PAS) situated near Allen, Río Negro, Argentina and all were treated with handapplied pheromone dispensers (Isomate C-Plus. Shin-Etsu. www.shinetsu.co.jp \_ 1,000/ha; NoMate CM, Scentry Biologicals, www.scentry.com - 1,000/ha; RAK CP,

BASF, www.basf.com – 600/ha; CheckMate CM XL1000, Suterra, www.suterra.com – 600/ha) placed in the upper third of the canopy.

Diamond-shaped sticky traps (Pherocon® IIB, Trécé, Inc., www.trece.com) baited with grey halobutyl elastomer septa (Trécé, Inc.) were used in all tests to monitor codling moth densities. Lures were replaced in accordance with manufacturer guidelines (every 60 days) and liners were replaced after an accumulation of 30 moths was captured or as needed if the sticky surface was compromised. The mean heights of orchard canopies varied from 2.5 to 5.5 m, and traps were placed on wooden poles  $\approx 0.5$  m below the top of the canopy. Traps were checked weekly and all captured moth were counted, sexed, and the mating status of dissected females (presence or absence of spermatophore in the bursa copulatrix) was determined. Organophosphate and carbamate insecticides were applied at a regular basis (every 14 days) from mid October through harvest during 2003/04. During 2004/05, organophosphate insecticides were applied up to the end of the first flight (mid December) and a 2 moth/trap/week threshold for spraying was used through the remainder of the growing season.

**2003/04.** A study to compare four lure loadings (1 mg of codlemone – L2 lure; 10 mg of codlemone – Mega lure; 3 mg of pear ester – DA2313 lure; 3 mg of codlemone + 3 mg of pear ester – Combo lure); all prepared by Trécé, Inc., was conducted from 10 Oct 2003 to 30 Mar 2004. The lure comparison was replicated one hundred times, with each replicate covering one hectare and separated by at least 70 m from the next one. Treatments within each replicate were placed 25 m apart, in randomized, complete block. Overall the

test area was a square-shaped. Sixty replicates were placed in apple and forty in pear plots.

**2004/05.** The 2003/04 study was repeated from 18 Oct 2004 to 30 Mar 2005 in the same test orchards. Ninety-two replicates were placed in 2004-2005, with sixty two replicates placed in apple and thirty in pears.

Unfortunately no 3 mg lures with codlemone were available commercially to be included in the test, but based on McNally and Barnes (1980) we assume that the 3 mg lures under the condition of the test should capture about the same number of moths as the 1 mg lure.

In both seasons each trap was georeferenced with a GPS unit (Garmin eTrex-Vista, Garmin International, Inc. www.garmin.com). All traps with codlemone and pear ester were serviced independently by different technicians in order to avoid crosscontamination. Technicians wore latex gloves when handling traps.

Damage assessments were done by randomly observing 1,000 fruits per hectare at the harvest of each cultivar. During 2003/04, 40,400 pears and 59,000 apples were evaluated, while 62,800 apples and 32,500 pears were evaluated 2004/05, and codling moth damage (presence or absence) was recorded. The damage was referred as percentage of affected fruit.

**Data analysis.** Data were analyzed separately for each season and aggregated by date. The effect of lure loading was analyzed through a Generalized Linear Model. The random variable showed a Poisson distribution ( $y \approx P$ oi !"#\$\$ <math>s s s s s = 0) and the lineal predictor was ! 's(s) s = 1,2,3,4; j (apple/pear) = 1,2; k (flight) = 1,2,3. The link function was the canonic (known as

logarithmic in this type of distribution). A factorial arrangement for the expected average was proposed, where the considered factors were the above mentioned in the lineal predictor (lure, species, flight). The proportion of each sex in Combo and DA2313 lures within each flight was analyzed. The random variable showed a binomial distribution (male/female) and the lineal predictor was ! '\$ (\$)  $\$'_i + \#_i + ("\#)_{ii} + \$ \aleph_k / i$ . The link function was the canonical (logit). Within females a similar analysis was carried out in order to compare the proportion of virgin and mated females. The proportion of captured moths was analyzed within each species (pear/apple) in Combo and DA2313 lures in each flight. The random variable showed a binomial distribution (pear/apple) and the lineal predictor was !  $' \$(\$) \$'_i + \#_i + ("\#)_{ii} + \$_k / i.$ The link function was the canonical (logit). In order to prove the goodness of fit of the models, the relationship between the deviance or the  $\chi^2$  of Pearson and the degree of freedom from the corresponding model, was used. Since in all the analyzed cases this ratio was higher than 1, an over dispersion parameter was introduced to each model. Differences among factors were assessed through the Wald (W) statistic (Long 1997, Vaeth 1985) with a 5% significance level (p=0.05)(StatSoft 2001).

#### **Results and Discussion**

#### **Comparison of different lures**

The background codling moth population was high during the 2003/04 season, but very low during 2004/05 (Figures 1a, 1b). The success of the control measures carried out in 2003/04 clearly affected the 2004/05 population. This situation allowed the evaluation of lures under these two contrasting conditions. Significant differences among lures for the total number of codling moth catches per trap were found in most of the comparisons. In agreement with work done by Light et al. (2001), Knight and Light (2005), Knight et al. (2005b), lures with the combination of pear ester and codlemone (Combo) attracted significantly more moths (males + females) than the others in both years over the entire season (Figures 1a; 1b).

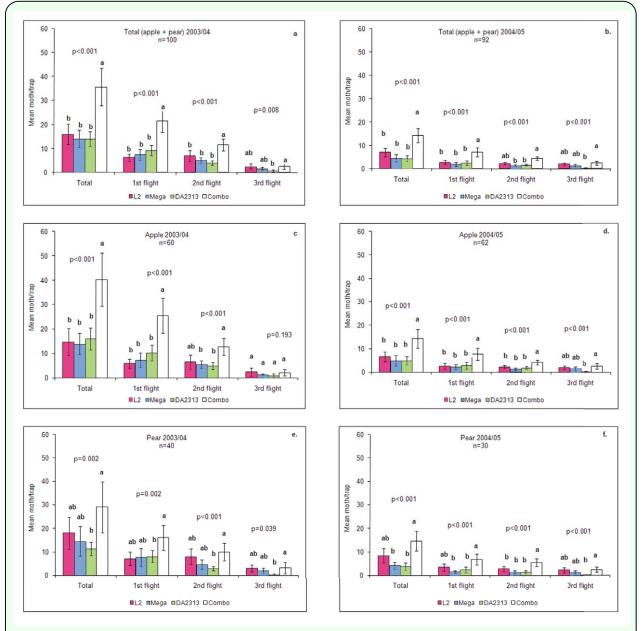
When lure data were analyzed among flights, the difference was significant for flights 1 and 2, but not for flight 3 (Figure 1a) during 2003/04, but was significant for all flights in 2004/05 (Figure 1b), showing a greater difference in a low-pressure situation. Similar results were found by Light et al. (2001) with Combo traps in apple orchards, where captures were high during the first flight and lower later in the season. Also in pears, the Combo lure outperformed all other lures for flight 1 and 2 (Figure 1e) even with low populations (2004/05) (Figure 1f). Overall, the performance of the L2 lure was similar to the Mega lure under these conditions. Higher catches with L2 lures by the end of the season could be due to a reduced release rate of mating disruption dispensers, since the response threshold of males is dose dependent (Witzgall et al. 2008) and also, high pheromone loads (10X) could have a reduced attraction under this scenario (McNally and Barnes 1980). Pear ester alone was comparable to L2 and Mega lures during the first and second flight, but attracted very few moths during the third flight (Figures 1b; 1c; 1d). Mega lures showed neither a significant improvement compared with L2 lures during both seasons regarding the total number of moth, nor improvement compared to DA2313 lures.

A false negative record occurs when, given a certain level of a population, no moths are captured; consequently no action is taken, leading to fruit damage. Given a certain

population present in one area, it is assumed that all lures are able to detect this population. In consequence, all lures should register approximately the same number of positive (captures) and negative (zero) records, independently of the number of moth captured. Overall Combo lures had 1,085 negative records that were 26.9% less than DA2313 (1,459), 26.9% less than L2 (1,485) and 25.6% less than Mega (1,484) in 2003/04. In 2004/05 Combo lures had 1,605 negative records that were 17.3% less than DA2313 (1,933), 12.4% less than L2 (1,832) and 17.0% less than Mega (1,941). These data suggest that the Combo lure was more reliable to detect a given population of moths present in an area than all of the other lures.

#### Comparison of apple vs. pears

Light et al. (2001) reported that pear ester attraction was constant in walnut, low in pear and variable in apple orchards (high during the first flight and decreasing later in the season). Our results confirmed these findings



**Figure 1.** Mean (± SE) catches of Cydia pomonella in traps baited with L2, Mega, DA2313 and Combo lures in apple and pear orchards during 2003/04 and 2004/05. Means with the same letter for each flight are not significantly different using the Wald statistic with 5% significance level. High quality figures are available online.

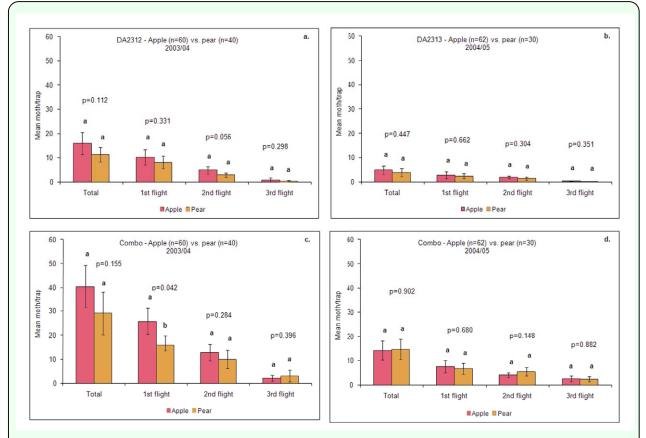
for apple, but the same trend was also noted in pear. DA2313 and Combo lures both caught more moths in apple orchards than in pear orchards in both seasons, but these differences were not significant overall or for any of the individual flights (Figures 2a; 2b; 2c), except for the Combo lure in the first flight of 2003/04 (Figure 2c). Knight and Light (2001) and Il'ichev (2004) suggested that competition with orchard pear volatiles reduces the efficacy of pear ester later in the season, but our results do not support this hypothesis. However, the distribution and proximity of apple and pear plots and relative moth population, could account for the lack of the differences

#### Sex ratio

Several previous studies have found that the pear ester attracted more males than females during the first flight of *C. pomonella*, and

fewer males than females close to harvest (Light et al. 2001; Knight and Light 2005; Knight et al. 2005b). However, in this study we have confirmed findings by Il'ichev (2004) in Australia, and D. Bosch (Universitat de Lleida, Spain, personal communication) in Spain, that both Combo and DA2313 lures attracted fewer females than males during the whole season in apple and pear (Figures 3a; 3b; 3c; 3d; 3e; 3f).

Males attracted by Combo lures represented 86 to 89% of the total number of moths, while with DA2313 it was 74 to 76%. Also, Combo lures almost always attracted more males than DA2313 (Figure 3). Data suggest that there is a synergistic effect between the sex pheromone and the pear ester, towards attracting males. On the other hand, the number of females attracted by both lures in apple and pear was similar.

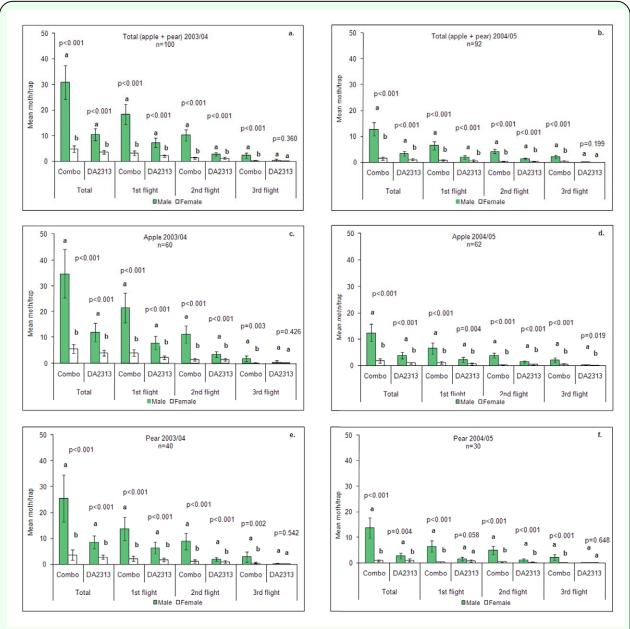


**Figure 2.** Mean ( $\pm$  SE) catches of Cydia pomonella in traps baited with DA2313 and Combo lures in apple and pear orchards during 2003/04 and 2004/05. Means with the same letter for each flight are not significantly different using the Wald statistic with 5% significance level. High quality figures are available online.

Journal of Insect Science | www.insectscience.org

## Mated status

Differences between virgin and mated females were not significant due mainly to high variation of the data and very low number of moths (Figures 4a; 4b; 4c; 4e), but the overall data show that 60% of the females captured were virgin and 40% mated. Combo lures showed a slight trend toward attracting more virgin females than DA2313, but due to the low number of females captured, significant differences were not found. Also DA2313 lures attracted slightly more mated females Unfortunately, due to the sanitation or "clean up" strategies applied to the whole area, it was not possible to relate the accumulated captures to damage, since the percentage of affected fruits at harvest was very low in both seasons (0.16% in 2003/04 and 0.19% in 2004/05). Most of the damage was found in apple plots, while pear damage was almost negligible in both seasons. Earlier harvest time in pear and other biotic and abiotic factors were likely to be the reason for these differences.

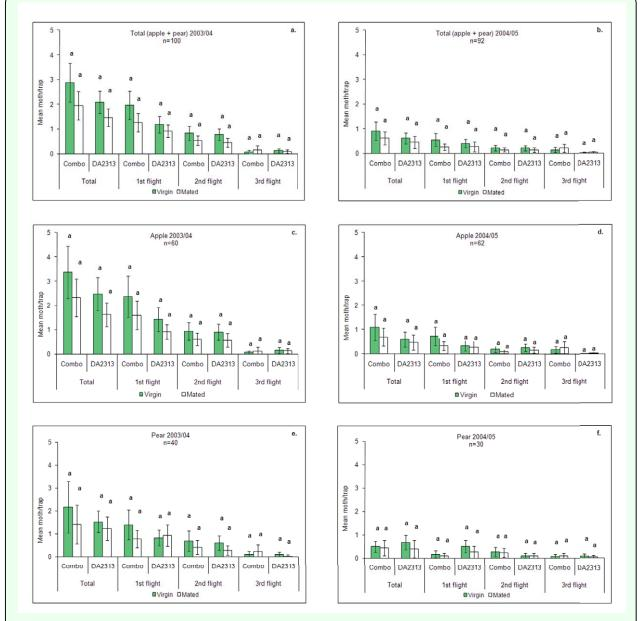


**Figure 3.** Mean ( $\pm$  SE) catches of male and female Cydia pomonella in traps baited with DA2313 and Combo lures in apple and pear orchards during 2003/04 and 2004/05. Means with the same letter for each flight are not significantly different using the Wald statistic with 5% significance level. High quality figures are available online.

In 2004/05, moth densities were relatively low compared to 2003/04, however damage levels increased slightly. Standard spray programs were followed during the first generation, but subsequent sprays were based on an action threshold of 2 moths/trap/week. The use of the action thresholds may be a key factor producing the increase in damage, but this needs further analysis and a long-term study. We consider that most of the damage could be explained in some cases by poor spray application (timing and volume) and also could be related to immigration of moths from adjacent abandoned, or partially abandoned orchards. The increase in damage along orchard borders was reported by Brunner (2006) and Gut and Brunner (1998). These authors speculated that the increase in moth activity measured along orchard borders was a result of lower pheromone concentration in those areas.

#### **Final remarks**

Even while some pest management



**Figure 4.** Mean (± SE) catches of virgin and mated female Cydia pomonella in traps baited with DA2313 and Combo lures in apple and pear orchards during 2003/04 and 2004/05. Means with the same letter for each flight are not significantly different using the Wald statistic with 5% significance level. High quality figures are available online.

professionals propose that the best monitoring system is the one that provides the most reliable estimate of the population, not necessarily the greatest number of insects, it is essential to have at least adequate numbers upon which to base a decision (Gut et al. 2004). This is important for the fruit industry in some countries like Argentina, which relies on export markets like Brazil where the codling moth is a quarantine pest. In this case, Combo lures should provide more reliable data upon which to base treatment decisions relative to other lures. However, even with the increase in codling moth captures noted with Combo lures, the improvement was still not enough to avoid the occurrence of false negative data (damage detection despite no trap captures). The occurrence of false negatives can be reduced by developing a better attractant, like the Combo lure, but also by proper trap and lure placement and maintenance. Traps, by themselves, are not reliable enough to completely replace the IPM scout, as visual observations by trained employees continues to remain a critical component to codling moth monitoring.

The new Combo lure technology represents an previously improvement over available monitoring systems; however several nonresolved issues should be addressed with future research. Trap densities, action thresholds, and the relevance of female capture data are important issues to investigate, as well as the interaction among plant volatiles and pheromones (Witzgall et al. 2008). Furthermore, female distribution, distance of flight, and other field behavior have been very difficult to measure due to the lack of effective attractants (Keil et al. 2001), but pear ester may facilitate these types of studies (Light et al. 2001).

We conclude that Combo lures performed better than the other three lures under this test situation, providing more reliable information about codling moth populations in pheromone-disrupted orchards.

#### Acknowledgements

We thank Bill Lingren and Trécé Inc. for providing traps and lures. Also, special thanks to Hugo Lorenzo, Hernán Cancio, Marcelo Muñoz, Roberto Gómez, Demetrio Ibarra and Sebastián Muñoz for their help with field work, Fernanda Menni for statistical guidance, David Granatstein and anonymous reviewers of the English version of the manuscript. INTA (Project 1472) and Centro Regional Patagonia Norte, provided partial funding for this research.

#### References

Ansebo L. Coracini MDA, Bengtsson M, Liblikas I, Ramirez M, Borg-Karlson AK, Tasin M, Witzgall P. 2004. Antennal and behavioural response of codling moth *Cydia pomonella* to plant volatiles. *Journal of Applied Entomology* 128: 488-493.

Bosch D, Burballa A, Sarasúa MJS, Hernandez JA. 1998. Control de carpocapsa (*Cydia pomonella*) mediante confusión sexual y fenoxycarb. *Fruticultura Profesional* 99: 52-62.

Brunner JF. 2006. Pheromone as control tactics for codling moth. WSU-IFAFS-RAMP Workshop.Available online, http://entomology.tfrec.wsu.edu/stableipm/Wo rkshopPDFs/cmpheromone.pdf

Casado D, Gemeno C, Avilla J, Riba M. 2006. Day-night and phenological variation of apple tree volatiles and electroantenograma

responses in *Cydia pomonella* (Lepidoptera: Tortricidae). *Environmental Entomology* 35: 258-267.

Cichón L, Fernández D. 1999. La técnica de la confusión sexual en carpocapsa. Desarrollo en el Alto Valle de Río Negro y Neuquén. In: Fruticultura Moderna. 9 años de cooperación técnica 1990-1999. Parte 2, Cap. 4, pp. 88-95. INTA-GTZ.

Coracini M, Bengtsson M, Liblikas I, Witzgall P. 2004. Attraction of codling moth males to apple volatiles. *Entomologia Experimentalis et Applicata* 110: 1-10.

Charmillot PJ. 1980. Development of a warning system for the codling moth: role of warning services and the growers. *Bulletin OEPP* 10: 231-239.

Charmillot PJ. 1990. Mating disruption technique to control codling moth in western Switzerland. \*+,\$-./012 34\$-5\$7.\$91:;<1.+\$= \$ \*+;>?1\$= @\$A1BB1:\$=\$4/.<?:;\$2() \*+,-./ 0,1+23+4567('8+9):;\$2,.64;'9=60)4)5'8'4=6 ?@@:+9)=+,46,28('..8,4';6)416=('.6 ?=.)9=)4=;\$pp. 165-182. Dekker.\$

Gut LJ, Brunner JF. 1996. Implementing codling moth mating disruption in Washington pome fruit orchards. Tree Fruit Research and Extension Center Inf. Series N°1. Washington State University, Wenatchee, WA.

Gut LJ, Brunner JF. 1998. Monitoring codling moth in pheromone-treated orchards: comparison of trap designs. Proceedings Western Orchard Pest and Disease Management Conference 72, pp. 20-21. Portland, OR. Gut LJ, Stelinski LL, Thomson DR, Miller JR. 2004. Behavior modifying chemicals: Prospects and constraints in IPM. In: Koul O, Dhaliwal GS, Cuperus GW, editors. *Integrated Pest Management: Potential, constraints and Challenges*. Chapter 5, pp. 73-122. CABI Publishing.

Hern A, Dorn S. 2002. Induction of volatile emissions from ripening apple infested with *Cydia pomonella* and the attraction of adult females. *Entomologia Experimentalis et Applicata* 102: 145-151.

Howell JF. 1991. Reproductive biology. In: Van Der Geest LPS, Evenhuis HH, editors. *Tortricid pests. Their biology, natural enemies and control.* pp. 257-174. Elsevier.

Howell JF, Quist JA. 1980. Codling moth: Effect of post emergence and location on the predictive value of pheromone traps. USDA Science and Education Administration, ARR-W-13.

Howell JF, Britt R. 1994. IPM changes associated with using mating disruption to control codling moth in commercial apple production. *Proceedings Washington Horticultural Association* 90: 258-264.

Il'ichev AL. 2004. First Australian trials of ethyl (*2E*, *4Z*)- 2,4-decadienoate for monitoring of female and male codling moth *Cydia pomonella*, (Lepidoptera: Tortricidae) in pome fruit orchards. *General Applied Entomology* 33: 15-20.

Jones VP, Wiman NG Brunner JF. 2008. Comparison of delayed female mating on reproductive biology of codling moth and obliquebanded leafroller. *Environmental Entomology* 37: 679-685.

Ioriatti C, Molinari F, Pasqualini E, De Cristófaro A, Schmith S, Espinha I. 2003. The plant volatile attractant ethyl (*E*,*Z*)- 2,4-ethyldecadienoate (DA2313) for codling moth monitoring. Bulletin Zoologie Agricole 35: 127-137.

Keil S, Gu H, Dorn S. 2001. Response of *Cydia pomonella* to selection on mobility: laboratory evaluation and field verification. *Ecological Entomology* 26: 495-501.

Knight AL. 2000. Monitoring codling moth (Lepidoptera: Tortricidae) with passive interception traps in sex pheromone-treated orchards. *Journal of Economic Entomology* 93:1744-1751.

Knight AL, Light DM. 2001. Attractants from bartlett pear for codling moth *Cydia pomonella* (L.), larvae. *Naturwissenchaften* 88: 339-342.

Knight AL, Light DM. 2005. Factors affecting the differential capture of male and female codling moth (Lepidoptera: Tortricidae) in traps baited with ethyl (E,Z)-2,4,decadienoate. *Environmental Entomology* 34: 1161-1169.

Knight AL, VanBuskirk P, Hilton R, Zoller B, Light DM. 2005a. Monitoring codling moth (Lepidoptera: Tortricidae) in four cultivars of pear. *Acta Horticulturae* 671: 59-64.

Knight, AL, Hilton R, Light DM. 2005b. Monitoring Codling Moth (Lepidoptera: Tortricidae) in Apple with Blends of Ethyl (*E*,*Z*)-2,4-Decadienonate and Codlemone. *Environmental Entomology* 34:598-603.

Light DM, Knight AL, Henrick CA, Rajapaska D, Lingren B, Dickens JC, Reynolds KM, Buttery RG, Merrill G, Campbell BC. 2001. A pear derived kairomone with pheromonal potency that attracts male and female Codling moth, *Cydia pomonella* (L.). *Naturwissenschaften*, 88: 339-342.

Long JS. 1997. *Regression models for categorical and limited dependent variables.* Advanced Quantitative Techniques in the Social Sciences, Series 7. SAGE.

McNally PS, Barnes MM. 1980. Inherent characteristics of codling moth pheromone traps. *Environmental Entomology* 9:538-541.

Moffit HR, Westigard PH. 1984. Suppression of the codling moth (Lepidoptera: Tortricidae) population on pears in southern Oregon through mating disruption with sex pheromone. *Journal of Economic Entomology* 77:1513-1519.

Riedl H, Howell JF, McNally PS, Westigard PH. 1986. Codling moth management, use and standardization of pheromone trapping systems. Bulletin 1918, University of California, Berkeley.

Roelofs WL, Comeau A, Hill A, Milicevic G. 1971. Sex attractant of the codling moth: characterization with electroantennogram technique. *Science*, 174:297-299.

StatSoft, Inc. (2001). Statistica. Data Analysis Software System, version 6. Available online, www.statsoft.com.

Vaeth M. 1985. On the Use of Wald's Test in Exponential Families. *International Statistical Review / Revue Internationale de Statistique* 53(2): 199-214.

Vickers RA. 1997. Effect of delayed mating on oviposition pattern, fecundity and fertility

in codling moth, *Cydia pomonella* (L.) (Lepidoptera: Tortricidae). *Australian Journal of Entomology* 36: 179-182.

Vickers RA, Rothschild GHI. 1991. Use of sex pheromone for control of codling moth. In: Helle W, Editor. *Tortricid Pests: Their Biology, Natural Enemies and Control.* pp. 339-354. Elsevier.

Witzgall P, Stelinski L, Gut L, Thompson D. 2008. Codling moth management and chemical ecology. *Annual Review of Entomology* 53:503-522