

## First Record of Ooencyrtus nezarae (Hymenoptera: Encyrtidae), a Parasitoid of Megacopta cribraria (Hemiptera: Plataspidae) in Florida

Authors: Diedrick, Worrel A., Kanga, Lambert H. B., Haseeb, Muhammad, Legaspi, Jesusa C., and Srivastava, Mrittunjai

Source: Florida Entomologist, 103(2): 293-295

Published By: Florida Entomological Society

URL: https://doi.org/10.1653/024.103.0222

BioOne Complete (complete.BioOne.org) is a full-text database of 200 subscribed and open-access titles in the biological, ecological, and environmental sciences published by nonprofit societies, associations, museums, institutions, and presses.

Your use of this PDF, the BioOne Complete website, and all posted and associated content indicates your acceptance of BioOne's Terms of Use, available at <a href="https://www.bioone.org/terms-of-use">www.bioone.org/terms-of-use</a>.

Usage of BioOne Complete content is strictly limited to personal, educational, and non - commercial use. Commercial inquiries or rights and permissions requests should be directed to the individual publisher as copyright holder.

BioOne sees sustainable scholarly publishing as an inherently collaborative enterprise connecting authors, nonprofit publishers, academic institutions, research libraries, and research funders in the common goal of maximizing access to critical research.

### Scientific Notes

# First record of *Ooencyrtus nezarae* (Hymenoptera: Encyrtidae), a parasitoid of *Megacopta cribraria* (Hemiptera: Plataspidae) in Florida

Worrel A. Diedrick<sup>1</sup>, Lambert H. B. Kanga<sup>1</sup>, Muhammad Haseeb<sup>1</sup>, Jesusa C. Legaspi<sup>2</sup>, and Mrittunjai Srivastava<sup>3</sup>

The kudzu bug *Megacopta cribraria* (F.) (Hemiptera: Plataspidae) is a pest of concern for farmers in many legume-producing states (Gardner et al. 2013a). Since it was first detected in Georgia in 2009, *M. cribraria* has rapidly expanded its range across the Southeast (Eger et al. 2010; Gardner et al. 2013a). With a high reproductive potential, *M. cribraria* is able to complete up to 3 generations per yr in Asia (Tayutivutikul & Yano 1990), and 2 generations per yr in the southeastern USA (Zhang et al. 2012). *Megacopta cribraria* is known for its potential to reduce the biomass of kudzu (*Pueraria montana* var. *lobata* (Willd.) Sanjappa & Pradeep; Fabaceae) up to 33% (Zhang et al. 2012), but it also attacks soybeans (*Glycine max* [L.] Merr.; Fabaceae) and other legumes (Del Pozzo-Valdivia & Reisig 2013; Medal et al. 2013).

Megacopta cribraria is a phloem feeder, and feeding by nymphs and adults on leaves, petioles, and stems weakens plants and reduces yield (Seiter et al. 2013). In the southeastern USA, M. cribraria was reported to reduce crop yields of soybeans in untreated fields upwards of 47%, although the average yield loss was 18% (Ruberson et al. 2013); in contrast, losses from controlled experimental plots approached 60% (Seiter et al. 2013).

In 2013, native natural enemies provided little control of kudzu bugs, but other strategies such as introduction of parasitoid wasps (Ruberson et al. 2013) and the fungus *Beauveria bassiana* (Bals.-Criv.) Vuill. (Cordycipitaceae) showed promise as natural controls (Seiter et al. 2014). Two important families of hymenopteran egg parasitoids are found on *M. cribraria* within its native range. Females of both *Ooencyrtus nezarae* Ishii (Hymenoptera: Encyrtidae) and *Paratelenomus saccharalis* (Dodd) (Hymenoptera: Platygastridae) (Fig. 1) attack eggs of *M. cribraria* in Asia (Hirose et al. 1996; Wu et al. 2006; Hoshino et al. 2017).

In 2013, 4 yr after the discovery of the kudzu bug in Georgia, *P. saccharalis* was found parasitizing kudzu bugs in Georgia and Alabama (Gardner et al. 2013b); in 2014, it was found in Florida (Medal et al. 2015). *Paratelenomus saccharalis* is host specific and attacks only members of the Plataspidae. In contrast, females of *O. nezarae* are generalists known to parasitize eggs of 13 hemipteran species in the families Plataspidae,

Pentatomidae, Coreidae and Alydidae (Zhang et al. 2005). Species of *Ooencyrtus* are distributed widely in Korea, Japan, and China (Hoshino et al. 2017), and have been reported recently in North America (Dhammi et al. 2016; Ademokoya et al. 2018) and India (Gupta & Sharanabasappa 2016). *Ooencyrtus* and *Paratelenomus* are known to co-exist (Hoshino et al. 2017), and a combined parasitism rate in China for a platygastrid and a species of *Ooencyrtus* (mainly *O. nezarae*) on *M. cribraria* in soybeans from May to Jun 2002 reached 95% (Zhang et al. 2003).

In our study of *P. saccharalis* on *M. cribraria* in Florida, we collected eggs of the kudzu bug from selected sites and host plants (kudzu, soybean, and catnip). We found unusual parasitic damage on *M. cribraria* egg masses, and the exit holes were at the base of the eggs (Fig. 2) instead of at the cap as in *P. saccharalis* (Fig. 2). We collected additional egg masses and placed them in plastic containers with ventilated covers to be transported to the laboratory for rearing to adult stage.

Two parasitoid species emerged from the egg masses: one was *P. saccharalis*, and the other was first identified as *Ooencyrtus* sp. by E. Talamas (Division of Plant Industry, Florida Department of Agriculture and Consumer Services, Gainesville, Florida, USA), and we further identified it to be *O. nezarae*, based on details given in Ademokoya et al. (2018) and identical exit holes (Fig. 2). The level of parasitism was 24% for *O. nezarae* and 37% for *P. saccharalis* on 300 eggs tested. Both parasitoids did not emerge on the same day. Seventy percent (70%) of the time where both parasitoids parasitized a single egg mass, *O. nezarae* was the first to emerge. *Ooencyrtus nezarae* is a facultative gregarious egg parasitiod (Ademokoya et al. 2018).

We wish to express our gratitude to USDA-APHIS and USDA-ARS for funding and overall support, and the Center for Biological Control, College of Agriculture and Food Sciences, Florida A&M University. We thank E. Talamas, Division of Plant Industry, Florida Department of Agriculture and Consumer Services, Gainesville, for assistance in parasitoid identification. Special thanks also to Janice Peters for her assistance throughout this project, and Rodrigue Pierre, Walker Jones, Danielle Wolaver, Neil Miller, and Andrew Merwin for technical assistance with this study.

<sup>&</sup>lt;sup>1</sup>Florida A&M University, College of Agriculture and Food Sciences, Center for Biological Control, Tallahassee, Florida 32307, USA; Emails: worrel1.dietrich@famu.edu (W. A. D.), lambert.kanga@famu.edu (L. H. B. K.), muhammad.haseeb@famu.edu (M. H.)

<sup>&</sup>lt;sup>2</sup>USDA Agricultural Research Service, CMAVE, Tallahassee, Florida 32308, USA; Email: jesusa.legaspi@ars.usda.gov (J. C. L.)

³Florida Department of Agriculture and Consumer Services, Division of Plant Industry, Gainesville, Florida 32608, USA;

Email: mrittunjai.srivastava@freshfromflorida.com (M. S.)

<sup>\*</sup>Corresponding author; E-mail: lambert.kanga@famu.edu

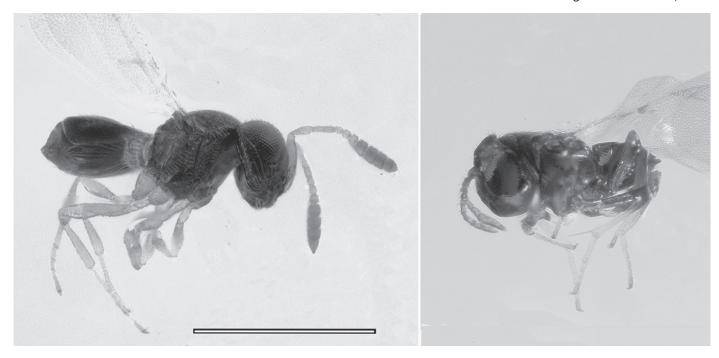


Fig. 1. Female parasitoids of kudzu bug eggs found in north Florida: left, Paratelenomus saccharalis; right, Opencyrtus nezarae. Scale bar = 0.5 mm.

#### **Summary**

During our study on egg parasitoids of the kudzu bug in Florida, we collected egg masses of *Megacopta cribraria* on kudzu and catnip for laboratory rearing. We found a new egg parasitoid, *Ooencyrtus nezarae* on *M. cribraria*, which represents the first Florida record of this parasitoid species. The wasp is widely distributed in Asia, and it will strengthen biological control of the kudzu bug in Florida. Future studies will assess comparative parasitism levels of *Paratelenomus saccharalis* and *O. nezarae*, as well as the dynamics of populations of these biological control agents.

Key Words: kudzu bug; egg parasitoid

#### Resumen

Durante nuestro estudio sobre los parasitoides de huevos del chinche del kudzu en la Florida, recolectamos masas de huevos de *Megacopta cribraria* sobre el kudzu y la hierba gatera para la cría en laboratorio. Encontramos un nuevo parasitoide de huevo, *Ooencyrtus nezarae* en *M. cribraria*, que representa el primer registro de esta especie parasitoide en la Florida. La avispa está ampliamente distribuida en Asia y fortalecerá el control biológico del chinche del kudzu en la Florida. Los estudios futuros evaluarán los niveles de parasitismo comparativo de *Paratelenomus saccharalis* y *O. nezarae*, así como la dinámica de las poblaciones de estos agentes de control biológico.

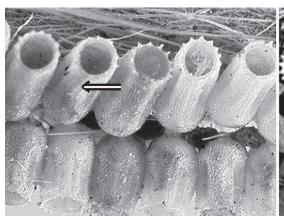
Palabras Claves: chinche del kudzu; parasitoide de huevo

#### **References Cited**

Ademokoya B, Balasu R, Ray C, Mottern J, Fadamiro H. 2018. The first record of *Opencyrtus nezarae* (Hymenoptera: Encyrtidae) on kudzu bug (Hemiptera: Plataspidae) in North America. Journal of Insect Science 18: 1–7.

Del Pozo-Valdivia AI, Reisig DD. 2013. First-generation Megacopta cribraria (Hemiptera: Plataspidae) can develop on soybeans. Journal of Economic Entomology 106: 533–535.

Dhammi A, van Krestchmar JB, Ponnusamy L, Bacheler JS, Reisig DD, Herbert A, Del Pozo-Valdivia AI, Roe RM. 2016. Biology, pest status, microbiome and



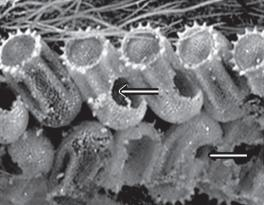




Fig. 2. Exit holes of parasitoids on eggs of kudzu bugs: left, Paratelenomus saccharalis; center, Ooencyrtus nezarae; right, juvenile kudzu bug and emerging O. nezarae.

Scientific Notes 295

control of kudzu bug (Hemiptera: Heteroptera: Plataspidae): a new invasive pest in the US. International Journal of Molecular Sciences 17: 1570. doi:10.3390/iims17091570

- Eger Jr JE, Ames LM, Suiter DR, Jenkins TM, Rider DA, Halbert SE. 2010. Occurrence of the Old World bug *Megacopta cribraria* (Fabricius) (Heteroptera: Plataspidae) in Georgia: a serious home invader and potential legume pest. Insecta Mundi 121: 1–11.
- Gardner WA, Blount LJ, Golec JR, Jones WA, Hu XP, Talamas EJ, Evans RM, Dong X, Ray CH, Buntin GD, Gerardo NM, Couret J. 2013b. Discovery of *Paratele-nomus saccharalis* (Dodd) (Hymenoptera: Platygastridae), an egg parasitoid of *Megacopta cribraria* F. (Hemiptera: Plataspidae) in its extended North American range. Journal of Entomological Science 48: 355–359.
- Gardner WA, Peeler HB, LaForest J, Roberts PM, Sparks Jr AN, Greene JK, Reisig DD, Suiter DR, Bacheler JS, Kidd K, Ray CH, Hu XP, Kemerait RC, Scocco EA, Eger Jr JE, Ruberson JR, Sikora EJ, Herbert Jr DA Campana C, Halbert S, Stewart SD, Buntin GD, Toews MD, Bargeron CT. 2013a. Confirmed distribution and occurrence of Megacopta cribraria (F.) (Hemiptera: Heteroptera: Plataspidae) in the southeastern United States. Journal of Entomological Science 48: 118–127.
- Gupta A, Sharanabasappa. 2016. First record of *Ooencyrtus pallidipes* (Ashmead) (Hymenoptera: Encyrtidae) parasitizing eggs of *Erionota torus* Evans (Lepidoptera: Hesperiidae) in India. Journal of Biological Control 30: 217–219.
- Hirose Y, Takasu K, Takagi M. 1996. Egg parasitoids of phytophagous bugs in soybean: mobile natural enemies as naturally occurring biological control agents of mobile pests. Biological Control 7: 84–94.
- Hoshino K, Adati T, Olson DM, Takasu K. 2017. Seasonal occurrence and interspecific interactions of egg parasitoids of *Megacopta cribraria* (Hemiptera: Plataspidae) in Japan. Environmental Entomology 46: 487–493.
- Medal J, Halbert S, Smith T, Santa Cruz A. 2013. Suitability of selected plants to the bean plataspid *Megacopta cribriaria* [sic] (Hemiptera: Plataspidae) in no-choice tests. Florida Entomologist 96: 631–633.

- Medal J, Santa Cruz A, Williams K, Fraser S, Wolaver D, Smith T, Davis BJ. 2015. First record of *Paratelenomus saccharalis* (Hymenoptera: Platygastridae) on kudzu bug *Megacopta cribraria* (Heteroptera: Plataspidae) in Florida. Florida Entomologist 98: 1250–1251.
- Ruberson JR, Takasu K, Buntin DG, Eger Jr JE, Gardner AW, Greene KJ, Jenkins MT, Jones AW, Olson MD, Roberts MP, Suiter RD, Toews DM. 2013. From Asian curiosity to eruptive American pest: *Megacopta cribraria* (Hemiptera: Plastaspidae) and prospects for its biological control. Applied Entomology and Zoology 48: 3–13.
- Seiter NJ, Grabke A, Greene JK, Kerrigan JL, Reay-Jones FRP. 2014. *Beauveria bassiana* is a pathogen of *Megacopta cribraria* (Hemiptera: Plataspidae) in South Carolina. Journal of Entomological Science 49: 326–330.
- Seiter NJ, Greene JK, Reay-Jones FPF. 2013. Reduction of soybean yield components by Megacopta cribraria. Journal of Economic Entomology 106: 1676–1683.
- Tayutivutikul J, Yano K. 1990. Biology of insects associated with the kudzu plant, *Pueraria lobata* (Leguminosae). 2. *Megacopta punctissimum* (Hemiptera, Plataspidae). Japanese Journal of Entomology 58: 533–539.
- Wu MX, Wu QZ, Hua MS. 2006. A preliminary study on some biological characters of the globular stink bug, Megacopta cribraria and its two egg parasitoids. Journal of Fujian Agriculture and Forestry University, Natural Science Edition 2006: 147–150.
- Zhang YL, Hanula J, Horn S. 2012. The biology and preliminary host range of *Megacopta cribraria* (Heteroptera: Plataspidae) and its impact on kudzu growth. Environmental Entomology 41: 40–50.
- Zhang YT, Du XG, Dong M, Shei W. 2003. A preliminary investigation of egg parasitoids of *Megacopta cribraria* in soybean fields. Entomological Knowledge 40: 443–445.
- Zhang YZ, Li W, Huang DW. 2005. A taxonomic study of Chinese species of *Opencyrtus* (Insecta: Hymenoptera: Encyrtidae). Zoological Studies 44: 347–360.