

Seasonal Prevalence of Queens and Males in Colonies of Tawny Crazy Ants (Hymenoptera: Formicidae) in Florida

Author: Oi, David

Source: Florida Entomologist, 103(3): 415-417

Published By: Florida Entomological Society

URL: https://doi.org/10.1653/024.103.0318

BioOne Complete (complete.BioOne.org) is a full-text database of 200 subscribed and open-access titles in the biological, ecological, and environmental sciences published by nonprofit societies, associations, museums, institutions, and presses.

Your use of this PDF, the BioOne Complete website, and all posted and associated content indicates your acceptance of BioOne's Terms of Use, available at www.bioone.org/terms-of-use.

Usage of BioOne Complete content is strictly limited to personal, educational, and non - commercial use. Commercial inquiries or rights and permissions requests should be directed to the individual publisher as copyright holder.

BioOne sees sustainable scholarly publishing as an inherently collaborative enterprise connecting authors, nonprofit publishers, academic institutions, research libraries, and research funders in the common goal of maximizing access to critical research.

Seasonal prevalence of queens and males in colonies of tawny crazy ants (Hymenoptera: Formicidae) in Florida

David Oi1,*

The tawny crazy ant, *Nylanderia fulva* (Mayr) (Hymenoptera: Formicidae), is an invasive ant from South America that develops overwhelming populations that invade structures, cause electrical malfunctions, damage crops, and reduce biodiversity in natural and agricultural landscapes (Zenner-Polania 1994; Wetterer & Keularts 2008; Wetterer et al. 2014). It has been reported as a problem in Florida since 1990 and in Texas since 2002, and now has spread to several other southern states (Klotz et al. 1995; MacGown & Layton 2010; Gotzek et al. 2012). Eyer et al. (2018) indicated that *N. fulva*, in the USA, is a single supercolony and the individuals within nests in that study constitute colony fragments. The objective of our study was to determine the seasonal prevalence of adult, female and male reproductive castes, and brood of *N. fulva* in north central Florida.

Nylanderia fulva colony fragments (hereafter called colonies) were collected from sites located in Gainesville, Alachua County, Florida, USA, in 2011 and 2012. Monthly collections of 3 to 10 colonies (avg. 7.2 \pm 1.6 SD, n = 15 mo) were conducted at 3 sites designated as Tumblin' Creek Park (29.6444°N, 82.3316°W), Shands Cabinet Shop (29.6412°N, 82.3297°W), and Petra Design Inc. (29.7001°N, 82.3335°W). Colonies were collected primarily from individual decaying tree branches (about 25 to 51 cm L × about 2.5 to 5 cm diam) found on the ground that usually were well separated (> 5 m apart). Decaying branches typically had loose bark with softening sapwood. Colonies often were found between the bark and sapwood. Whereas other harborages such as tree stumps, rocks, and man-made debris (e.g., boards, cans) provide nesting sites, they may not be conducive for nest collection, are not uniform in size, nor consistently available. Previous collections and observations of N. fulva nests from a variety of substrates over several yr and seasons, suggested that fallen, decaying branches were consistent nesting sites and could provide a standardized sampling unit.

Branches were transported to the laboratory where colonies were extracted within 8 d (avg. 2.2 ± 2.1 SD, n = 31) of collection. To extract colonies, branches were broken apart and allowed to dry at ambient temperature, upon which colonies moved into nest tubes placed under a dark harborage (Sharma et al. 2019). Nest tubes were adapted from Banks et al. (1981), consisting of 20 mL glass test tubes, half filled with water and plugged with cotton and dental plaster (Castone®, Dentsply International, York, Pennsylvania, USA). The amount of brood per colony was estimated visually by determining the volume occupied by eggs, larvae, and pupae within each nest tube by comparing it with graduated test tubes of the same diam. Workers, male and female reproductives were counted subsequently by tapping out small portions of the contents of the nest tubes directly into plastic containers (118-473 mL) or into a clean, enamel pan where ants were scooped up with index cards and tapped into the containers in countable groups. In some instances, worker numbers were estimated from counting by visual estimates of groups of 10 and 100 ants. All containers and pans had sides coated with Fluon® (PTFE D-210, Daikin America, Inc., Orangeburg, New York, USA) to prevent ants from escaping. If necessary, ants were temporarily immobilized by refrigeration to facilitate counting. Male and female reproductives readily could be distinguished morphologically (MacGown & Layton 2010).

The number of queens (possibly including female dealates), number of males, and volume of brood per colony was determined for each mo, then grouped into 3-mo seasons of winter (Dec-Feb), spring (Mar-May), summer (Jun-Aug), and fall (Sep-Nov). Seasonal categories were based on the average minimum and maximum daily temperature recorded for Alachua County by the Florida Automated Weather Network from Jan 2011 through Mar 2012. The months of Dec to Feb had the lowest average daily minimum and maximum temperatures of 6.6 °C (range: -8.5-18.0) and 20.0 °C (range: 6.2-28.2), respectively. Thus, these mo were designated as the winter season and the succeeding 3 mo intervals comprised the remaining seasons. Using a completely randomized design, number of queens, males, and volume of brood (per colony) were compared among the seasons using Kruskal-Wallis tests and Tukey's HSD test on ranked counts (Proc RANK, Proc GLM, SAS version 9.4, SAS Institute, Cary, North Carolina, USA). The same analysis was used to compare among seasons, each ratio of the number of queens, males, and brood to the number of workers per colony where each ratio was expressed as a quotient. An analysis of variance and Tukey's HSD test were used to compare log10 (x + 1) transformed worker counts among seasons.

The number of queens per colony were significantly different among the seasons (F = 26.06; df = 3, 104; P < 0.0001), with mean winter counts of 15.7 (± 3.6) and spring counts of 16.7 (± 2.3) significantly higher than the summer and fall counts of 2.6 (\pm 0.7) and 3.6 (\pm 0.3), respectively (Table 1). A maximum mean count of 35 queens per colony occurred in Jan and Mar 2011 (Fig. 1). The number of males was significantly greater in the fall and winter (F = 18.93; df = 3, 104; P < 0.0001) (Table 1), with most males collected in Nov and Jan (Fig. 1). Numerous dead male alates, evidently attracted to artificial lighting, have been observed in Feb (DHO, personal observation). However, flying males have been trapped throughout the yr near Houston, Texas, USA, with peak densities occurring in late Aug (McDonald & Cook 2015). Brood volume was significantly higher (F = 6.79; df = 3, 104; P < 0.0003) in the spring (1.5 mL \pm 0.4) and fall (1.4 mL \pm 0.3) when compared to the winter brood level of 0.4 mL (± 0.1) (Table 1). The ratios of queens, males, and brood to workers had similar significant differences among the seasons to the count data. This indicated that the production of reproductives and brood among the seasons relative to colony size (indicated by the number of workers per colony) was consistent with the count data. However, spring queen and winter brood ratios were

¹USDA-ARS, Center for Medical, Agricultural, and Veterinary Entomology, Gainesville, Florida 32608, USA; E-mail: david.oi@usda.gov

^{*}Corresponding author; E-mail: david.oi@usda.gov

significantly higher and lower, respectively, than the other seasons. In addition, the number of workers per colony was significantly lower in the summer (Table 1).

The seasonal prevalence *N. fulva* reproductives and brood observed in this study resembles the seasonal population fluctuations and nesting behavior observed by Zenner-Polania (1990a) in Colombia. During the dry hot season in Colombia (Dec–Mar), *N. fulva* reside in large permanent nesting sites, such as the base of large trees, where queens, male alates, and brood are found in larger numbers. When the rainy season begins, *N. fulva* move beyond the permanent nest and disperse to reside in small "transitory" nests that occupy transient niches such as under leaves and in soil crevices. The colonies in transient nests were reported to be small, highly mobile, and lacking reproductives.

The *N. fulva* nesting pattern observed in this study also had permanent and transitory nesting. In the summer, higher temperatures and rainfall prevail, with afternoon rain showers common. During this time, transitory nesting was observed, where smaller colonies with fewer workers and queens commonly were collected. In the winter, when cool temperatures occur, *N. fulva* nested at the base of trees with large worker populations, minimal brood, and numerous queens and male alates. It is speculated that the transient colonies coalesced at niches conducive for permanent nest establishment during the winter

Yearly cycles of dispersed transitory nests in summer coalescing to large more permanent nests in the winter, or seasonal polydomy, have been reported for other pest ants such as the Argentine ant and the odorous house ant (Heller & Gordon 2006; Buczkowski & Bennett 2008). Winter nesting sites often are located at or near the base of woody plants that provide a more stable yr-round microclimate and closer access to food resources such as honeydew producing hemipterans (Heller & Gordon 2006). Similar observations have been made for *N. fulva* in Florida in this study and at other locations (DHO, personal observation).

Knowledge of seasonal polydomy patterns of *N. fulva* may contribute to the development of control strategies for this invasive ant. Zenner-Polania (1990b) described how timing bait applications after the rainy season improved efficacy because natural food sources of *N. fulva* that compete with bait were less abundant during the dry season, and noted reductions in colony populations at baited permanent nest sites. Monitoring in Feb and baiting *N. fulva* infestations "early in the season" was recommended as part of an integrated pest management strategy to control this ant (Oi et al. 2016). Results of this study support this recommendation because baits can be applied to permanent nests

at tree bases to more efficiently target *N. fulva* queens that are more prevalent in these nests during winter and spring (Jan–Apr).

Technical assistance provided by E. Mena and J. Dietz (both formerly USDA-ARS) is greatly appreciated. Mention of trade names or commercial products in this article are for the information and convenience of the reader and does not imply recommendation or endorsement by the US Department of Agriculture.

Summary

The tawny crazy ant, Nylanderia fulva (Mayr) (Hymenoptera: Formicidae), is an invasive ant from South America with overwhelming populations that invade structures and overrun landscapes. To contribute to the development of biologically based control strategies for this ant, the seasonal prevalence of queens, males, and brood within colonies of N. fulva was determined from monthly collections of colonies located in north central Florida. The average number of queens per colony was significantly greater in the winter and spring than summer and fall. The fall and winter male counts were significantly higher than the other 2 seasons. Brood was most prevalent in the spring and fall and significantly greater than the brood collected in winter. Comparisons of queen, male, and brood to worker ratios generally had similar results to the average counts of queens and males and brood volume per season. The seasonal fluctuations in levels of queens, males, and brood reflect the winter coalescing of colonies into larger, permanent nest sites, and the summer dispersal of smaller colonies into transient nest sites located throughout landscapes.

Key Words: Nylanderia fulva; queens; seasonal polydomy; colony movement; seasonal phenology

Sumario

La hormiga loca, *Nylanderia fulva* Mayr (Hymenoptera: Formicidae), es una hormiga invasora de América del Sur con poblaciones abrumadoras que invaden toda clase de estructuras y de campos. Para contribuir al desarrollo de estrategias de control biológicas para esta hormiga, se determinó la prevalencia estacional de las reinas, machos y crías dentro de las colonias de *N. fulva* a partir de colecciones mensuales de colonias ubicadas en el centro norte de la Florida. El número promedio de reinas por colonia fue significativamente mayor en el invierno y la primavera que en el verano y otoño. El conteo de los machos en el otoño e invierno fue significativamente más alto que

Table 1. Mean (± SE) number of *Nylanderia fulva* queens, males, workers, and volume of brood per colony and the mean (± SE) ratio of the number of queens, males, and brood volume to number of workers per colony among seasons.

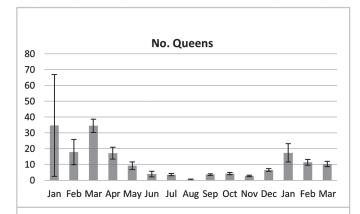
Season	No. colonies	No. queens	No. males	No. workers	Brood (mL)	Queen/worker ratio ^c	Male/worker ratio	Brood/worker ratio
Winter	36	15.7 a ^a	67.0 a³	1933 a ^b	0.4 a ^a	1.09 b	3.53 a	0.03 a
(Dec–Feb)		(± 3.6)	(± 15.9)	(± 245.3)	(± 0.1)	(± 0.26)	(± 0.64)	(± 0.01)
Spring	30	16.7 a	0.0 b	1327 a	1.5 b	2.57 a	0.00 b	0.13 b
(Mar–May)		(± 2.3)	(± 0.0)	(± 248.8)	(± 0.4)	(± 0.49)	(± 0.00)	(± 0.03)
Summer	20	2.6 b	1.1 b	394 b	0.8 ab	0.67 b	0.63 b	0.23 b
(Jun-Aug)		(± 0.7)	(± 0.4)	(± 82.3)	(± 0.2)	(± 0.13)	(± 0.25)	(± 0.07)
Fall	22	3.6 b	54.6 a	1109 a	1.4 b	0.74 b	4.41 a	0.22 b
(Sep–Nov)		(± 0.3)	(± 35.9)	(± 198.7)	(± 0.3)	(± 0.23)	(± 1.81)	(± 0.06)

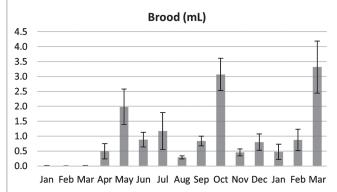
[&]quot;Means in a column followed by the same letters are not significantly different (P > 0.05; Kruskal-Wallis test and Tukey's HSD test on ranked data; non-transformed means (± SE) are presented.

^bMeans of the number of workers within a column followed by the same letters are not significantly different (*P* > 0.05; Analysis of Variance and Tukey's HSD test on log10(x + 1) transformed data; non-transformed means (± SE) are presented).

^{&#}x27;Ratios are expressed as a quotient of queens and male counts, and brood volume to worker counts per colony. Ratios within a column followed by the same letters are not significantly different (*P* > 0.05; Kruskal-Wallis test and Tukey's HSD test on ranked data; non-transformed means (± SE) are presented.

Scientific Notes 417





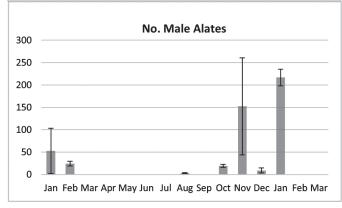


Fig. 1. Mean \pm SE (n = 3-11) number of queens (including female dealates), volume of brood (mL), and number of male alates per colony, collected monthly in Gainesville (Alachua County), Florida, USA, to show monthly fluctuations within seasons designated as winter (Dec-Feb), spring (Mar-May), summer (Jun-Aug), and fall (Sep-Nov).

las otras 2 temporadas. La cría fue más prevalente en la primavera y el otoño y significativamente mayor que la cría recolectada en el invierno. Las comparaciones de las proporciones de reinas, machos y cría por trabajador en general tuvieron resultados similares al promedio del conteo de las reinas y machos y el volumen de cría por temporada. Las fluctuaciones estacionales en los niveles de reinas, machos y crías

reflejan la fusión invernal de las colonias en sitios de nido más grandes y permanentes, y la dispersión en verano de colonias más pequeñas en sitios de nido transitorios ubicados a lo largo del campo.

Palabras Clave: Nylanderia fulva; reinas; polidomia estacional; movimiento de colonias; fenología estacional

References Cited

- Banks WA, Lofgren CS, Jouvenaz DP, Stringer CE, Bishop PM, Williams DF, Wojcik DP, Glancey BM. 1981. Techniques for collecting, rearing, and handling imported fire ants. USDA Publication AATS-S-21. Agricultural Research (Southern Region), USDA, Science and Education Administration, New Orleans, Louisiana. USA.
- Buczkowski G, Bennett G. 2008. Seasonal polydomy in a polygynous supercolony of the odorous house ant, *Tapinoma sessile*. Ecological Entomology 33: 780–788.
- Eyer PA, McDowell B, Johnson LNL, Calcaterra LA, Fernandez MB, Shoemaker D, Puckett RT, Vargo EL. 2018. Supercolonial structure of invasive populations of the tawny crazy ant *Nylanderia fulva* in the US. BMC Evolutionary Biology 18: 209. https://doi.org/10.1186/s12862-018-1336-5 (last accessed 1 Apr 2020).
- Gotzek D, Brady SG, Kallal RJ, LaPolla JS. 2012. The importance of using multiple approaches for identifying emerging invasive species: the case of the Rasberry crazy ant in the United States. PLoS One 7: e45314. doi: 10.1371/journal.pone.0045314
- Heller NE, Gordon DM. 2006. Seasonal spatial dynamics and causes of nest movement in colonies of the invasive Argentine ant (*Linepithema humile*). Ecological Entomology 31: 499–510.
- Klotz JH, Mangold JR, Vail KM, Davis Jr LR, Patterson RS. 1995. A survey of the urban pest ants (Hymenoptera: Formicidae) of peninsular Florida. Florida Entomologist 78: 109–118.
- MacGown JA, Layton B. 2010. The invasive Rasberry crazy ant, *Nylanderia* sp. near *pubens* (Hymenoptera: Formicidae), reported from Mississippi. Midsouth Entomologist 3: 44–47.
- McDonald DL, Cook JL. 2015. The reproductive flight phenology of *Nylanderia fulva* (Hymenoptera: Formicidae) in Southeast Texas, p. 41 *In* Schowalter T [compiler], Proceedings of the 2015 Imported Fire Ant and Invasive Pest Ant Conference, 6–8 Apr 2015. New Orleans, Louisiana, USA.
- Oi F, Calibeo D, Paige J, Bentley M. 2016. Integrated pest management (IPM) of the tawny crazy ant, *Nylanderia fulva* (Mayr). Entomology and Nematology Department, University of Florida/Institute of Food and Agricultural Sciences Extension, ENY-2006 (IN889) http://edis.ifas.ufl.edu/pdffiles/IN/IN88900.pdf (last accessed 17 Sep 2019).
- Sharma S, Buss EA, Hodges GS, Oi DH. 2019. Effect of soil treatments for cottony cushion scale (Hemiptera: Monophlebidae) control on Nylanderia fulva (Hymenoptera: Formidicae) survival and trailing activity. Florida Entomologist 102: 202–206.
- Wetterer JK, Keularts JLW. 2008. Population explosion of the hairy crazy ant, *Paratrechina pubens* (Hymenoptera: Formicidae), on St. Croix, US Virgin Islands. Florida Entomologist 91: 423–427.
- Wetterer JK, Davis O, Williamson JR. 2014. Boom and bust of the tawny crazy ant, *Nylanderia fulva* (Hymenoptera: Formicidae), on St. Croix, US Virgin Islands. Florida Entomologist 97: 1099–1103.
- Zenner-Polania I. 1990a. Biological aspects of the "'Hormiga Loca," *Paratrechina* (*Nylanderia*) *fulva* (Mayr), in Colombia, pp. 290–297 *In* Vander Meer RK, Jaffe K, Cedeno A [eds.], Applied Myrmecology, A World Perspective. Westview Press, Boulder, Colorado, USA.
- Zenner-Polania I. 1990b. Management of the "'Hormiga Loca," Paratrechina (Nylanderia) fulva (Mayr), in Colombia, pp. 701–707 In Vander Meer RK, Jaffe K, Cedeno A [eds.], Applied Myrmecology, A World Perspective. Westview Press, Boulder, Colorado, USA.
- Zenner-Polania I. 1994. Impact of *Paratrechina fulva* on other ant species, pp. 121–132 *In* Williams DF [ed.], Exotic Ants: Biology, Impact, and Control of Introduced Species. Westview Press, Boulder, Colorado, USA.