

Geographical and sexual differences in body size of common genets, Genetta genetta (Viverridae, Carnivora), in south-western Europe (Iberian Peninsula)

Authors: Rodriguez-Refojos, Cristina, Zuberogoitia, Iñigo, Rosalino, Luis Miguel, Zabala, Jabi, Santos, Maria João, et al.

Source: Folia Zoologica, 60(1): 54-62

Published By: Institute of Vertebrate Biology, Czech Academy of

Sciences

URL: https://doi.org/10.25225/fozo.v60.i1.a9.2011

BioOne Complete (complete.BioOne.org) is a full-text database of 200 subscribed and open-access titles in the biological, ecological, and environmental sciences published by nonprofit societies, associations, museums, institutions, and presses.

Your use of this PDF, the BioOne Complete website, and all posted and associated content indicates your acceptance of BioOne's Terms of Use, available at www.bioone.org/terms-of-use.

Usage of BioOne Complete content is strictly limited to personal, educational, and non - commercial use. Commercial inquiries or rights and permissions requests should be directed to the individual publisher as copyright holder.

BioOne sees sustainable scholarly publishing as an inherently collaborative enterprise connecting authors, nonprofit publishers, academic institutions, research libraries, and research funders in the common goal of maximizing access to critical research.

Geographical and sexual differences in body size of common genets, *Genetta genetta* (Viverridae, Carnivora), in south-western Europe (Iberian Peninsula)

Cristina RODRIGUEZ-REFOJOS^{1*}, Iñigo ZUBEROGOITIA², Luis Miguel ROSALINO³, Jabi ZABALA⁴, Maria João SANTOS⁵, Margarida SANTOS-REIS³ and David CAMPS⁶

Received 31 May 2010; Accepted 22 October 2010

Abstract. Animals' body size varies intra-specifically and geographically among populations, and many species (including small carnivores) show sexual dimorphism and larger individuals (lower superficial area/volume ratio) inhabiting cooler climates complying with Bergman's rule. In the present study we analyse data of common genets wild-caught in three different regions of the Iberian Peninsula, searching for variations in size and weight between males and females, testing for sexual dimorphism, as well as for micro-scale geographical variations among populations in biometrics and sexual dimorphism. We use field measurements such as length (body and tail) and weight, to characterise the three populations in the Iberian Peninsula. Our results show that Iberian genets present significant differences between sexes, although sexual dimorphism is lower than in other small carnivores, and that they comply with Rensch's rule, males size showing greater variation. Iberian genets also follow the Bergman's rule, being bigger and heavier in colder and northern regions. Although we have detected morphometric differences among studied populations, sexual dimorphism indexes varied little. We discuss our results in the light of the different hypotheses given to explain the sexual dimorphism in carnivores, trying to identify the mechanisms that might play a role in the dimorphism of genets.

Key words: Bergman's rule, biometrics, geographical variation, Rensch's rule, sexual dimorphism

Introduction

Body size drives individual metabolic rates and energy requirements, thus being a limiting factor to the ecology of a population. It affects and is affected by the available resources and the needs of their defence, the probability of being preyed upon, the size of potential prey, their movement ability (daily, migration and dispersal), physiological efficiency, developmental times and mortality rates (Meiri 2004). Furthermore, abiotic factors such as climate

¹ Aranzadi Society of Sciences, Department of Vertebrates, Zorroagagaina kalea, 11, 20014 Donostia-San Sebastian, Gipuzkoa, Spain; e-mail: crodriguez@aranzadi-zientziak.org

² Estudios Medioambientales Icarus, S.L., Pintor Sorolla 6, 1°C, 26007 Logroño, La Rioja, Spain; e-mail: zuberogoitia@icarus.es

³ Lisbon University, Centre for Environmental Biology, Faculty of Sciences, Animal Biology Department, Ed. C2, 1749-016 Lisbon, Portugal; e-mail: lmrosalino@fc.ul.pt, mmreis@fc.ul.pt

⁴ Sebero Otxoa 45, 5°B, 48480 Arrigorriaga, Spain; e-mail: jzabalaalbizua@yahoo.com

⁵ Department of Land, Air and Water Resources, University of California Davis, One Shields Avenue, Davis, CA 95616, U.S.A.; e-mail: mjsantos@ucdavis.edu

⁶ Direcció General del Medi Natural, Departament de Medi Ambient i Habitatge, Generalitat de Catalunya, Dr. Roux, 80, 08017 Barcelona, Spain; e-mail: dcamps@gencat.cat

^{*} Corresponding Author

and geographical location have also been suggested as one of the major drivers of carnivores' body shapes and sizes (Gittleman 1985). However, climate also affects directly or indirectly the biotic factors listed above (e.g. prey type and availability, physiology, etc.). The body size of small carnivores often comply with Bergman's rule, with animals being larger in cooler climates compared to those in warmer regions, body mass being the most consistent character with the rule (Meiri & Dayan 2003, Diniz-Filho et al. 2007). However, this broad pattern has been shown to vary between biogeographical eco-regions (e.g. confirmation of mammalian Bergmans' trends in cold macroclimates but not in the southern Neotropics; Rodríguez et al. 2008) or even between related species (e.g., Vulpes vulpes and Vulpes velox, Meiri & Dayan 2003). The study of an animal's size and its geographical variation is, therefore, fundamental to understand if there are regional adaptive solutions, as well as to recognize each species role in a given community.

Intra-specific body variation and specifically intergender discrepancies have evolutionary relevance and can be the result of separate selective pressures or of a strategy to avoid intra-specific competition by enabling the sexes to exploit different food resources (Moors 1980). This is particularly true in males, whose body size varies more than that of females in related species or populations, resulting in an increasing or decreasing sexual dimorphism, in male or female size biased species respectively, which is known as Rensch's rule (Blanckenhorn et al. 2006).

The common genet (Genetta genetta Linnaeus, 1758) is a small carnivore belonging to the viverrid family, being native to Africa (Lariviére & Calzada 2001). European populations of the common genet are genetically related to the Magrebian genets (western North Africa), which were likely introduced throughout the Mediterranean Basin 1000-1500 years ago from North Africa by Algerians as a domestic animal, afterwards spreading through south-western Europe (Lariviére & Calzada 2001, Gaubert et al. 2009). Nowadays, the species is common on the Iberian Peninsula (Spain and Portugal), the Balearic Islands and the southwestern part of France, with some sporadic observations in northern countries (Livet & Roeder 1987). Despite its abundance (reaching 0.70 genets/km²; Sarmento et al. 2010), the common genet still remains one of the lesser known carnivores inhabiting Europe and only in the last decade has the species become the focus of several ecological studies, but none addressing the implications of sexual dimorphism in the adaptation context (e.g. Saint-Girons 1973, Delibes 1974, Calzada

1998, Aihartza et al. 1999, Lariviére & Calzada 2001, Costa & Santos-Reis 2002, Zuberogoitia et al. 2002, Rosalino & Santos-Reis 2002, Santos-Reis et al. 2004, Rosalino et al. 2005, Espírito-Santo et al. 2007, Zabala et al. 2009). The species has nocturnal habits (Santos-Reis et al. 2004), is territorial (home ranges ranging, on average, from 3.46 to 5.2 km²; Zuberogoitia et al. 2002, Santos-Reis et al. 2004) and may travel 50 km during its dispersal (although the mean distance between resting sites may reach 0.73 km, Larivière & Calzada 2001). The goals of the present study are two-fold: to understand whether Iberian genets present sexual dimorphism and if so, if it varies with geographical location. More specifically we want to determine: (1) if there are variations in size and weight between males and females; and (2) if there is geographical variation in the sexual dimorphism within the Iberian Peninsula. We expect that genets, as other small carnivores exhibiting sexual dimorphism, will follow Rensch's rule with male body size being more variable than that of females. We also expect that genets of both sexes will comply with Bergman's rule, with a stronger effect of latitude on males given their larger body size variation.

Study Area

The study was conducted with data from three different areas of the Iberian Peninsula (SW Europe, Fig. 1): Biscay, Basque Country (Spain); Collserola Park, Catalonia (Spain); and Serra de Grândola, Baixo Alentejo (Portugal).

Biscay (43° 21' 00"N)

The study area covers 2236 km² with a population about 1.2 million inhabitants. The landscape is hilly and rugged, and altitude ranges from 0 to 1475 m a.s.l. The climate is oceanic, with annual rainfall ranging between 1200 and 2200 mm, average winter temperature of 8.7°C and of 17.6°C in summer. Winters are mild and there is no summer drought. In the mountains and valleys, apart from urban areas, land is mainly devoted to forest plantations of Pinus radiata and Eucalyptus globulus that occupy more than half of the surface of Biscay. Traditional hamlets with small orchards and fruit gardens are frequent and widespread. Meadows, and pastures grazed by dairy cattle and sheep are not uncommon, but tend to be concentrated in the western part of the study area. Most agricultural activities concentrate in small parcels interspersed in a mosaic of different land uses, with extensive arable lands being absent.

Collserola (41° 26' 16" N)

Collserola Park is a periurban park adjacent to the large conurbation of Barcelona city, situated 7 km from the coast in northeastern Spain. This is an area of around 8000 ha, with almost 3 million inhabitants, and a high number of visitors in woodland habitats throughout the year. Altitude varies from 60 to 516 m a.s.l. The climate is typically Mediterranean, with moderate temperatures and scarce rainfall (ranging between 595 and 640 mm), which is concentrated in the autumn and spring. The average summer temperature is 23.2°C, and 10.8°C in winter. In general, the summers are hot and dry, and the winters are not particularly cold or humid (Camps & Llimona 2004). This area is dominated by *Pinus halepensis* woodlands mixed with Quercus ilex and Q. cerrioides. There are well developed understorey patches, composed of species such as Erica arborea, Viburnum tinus, Arbutus unedo and Rhamnus alaternus. Vegetation is denser along valley bottoms, with an abundance of *Hedera helix*, Clematis vitalba and Smilax aspera. The remaining area is made up of Mediterranean anthropogenic environments, which form a complex mosaic of fields, scrubland, maquis vegetation, crops, abandoned crops and suburban areas.

Grândola (38° 10' 00" N)

The Portuguese study area is located in Serra de Grândola, a moderately rolling coastal mountain, with elevations varying from 150 to 270 m a.s.l., located in the southwest, 115 km south of Lisbon. The area encompasses 1100 ha, and has a low human density (18.5 ind/km²), with people concentrated in few small villages and in the city of Grândola (Loureiro 2008). This region is characterized by a Mediterranean climate with Atlantic influences (humidity), showing a clear seasonal variation in temperature and precipitation. The average winter temperature is 11.2°C, the average summer temperature 22.2°C, and the annual precipitation ranges between 137 and 500 mm (Correia & Santos-Reis 1999). Winters are temperate, with some precipitation, and summers are hot and dry (Loureiro 2008). Serra de Grândola encompasses one of the most homogeneous and extensive stands of Quercus suber (with and without understorey) in Portugal (Costa & Pereira 2007), functioning as a matrix where other landscapes units are interspersed: riparian vegetation, orchards and Olea europaea yards, pastures, scrubland and Eucalyptus globulus stands (Rosalino 2004). The human activity in that area includes mainly cork extraction, although extensive cattle breeding together with Iberian black pigs, sheep and goats as well as honey, mushroom and wood production are also important (Rosalino 2004).

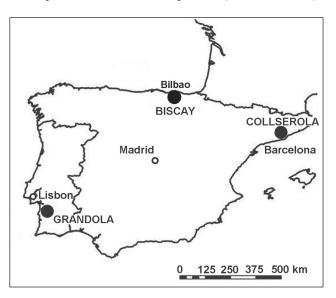


Fig. 1. Location of study areas.

Material and Methods

Trapping

- A) Biscay: Live-trapping was conducted in five different surveys: two extensive trapping campaigns (October 2004 to January 2005 with a total effort of 1259 trap-nights (TN) and from October 2007 to January 2008 with a total effort of 2242 TN), and three trapping seasons restricted to concise areas in Natural Parks occurring from 1998 to 2003 with an effort of 4049 TN. Fifty-five genets were captured (34 cubs/juveniles and 21 adults).
- B) Collserola: Genets were captured between June 1999 and June 2001, with a total effort of 216 TN. Seventeen genets were captured (2 cubs/juveniles and 15 adults).
- C) Grândola: From 1997 to 2002, genets were captured yearly between February and August, corresponding to a total of 4653 TN. Forty-one genets were captured in Grândola (10 cubs/juveniles and 31 adults).

Once captured, genets were immobilised and anaesthetised. Body mass and main length dimensions of the animal were recorded (see *Biometrics*). Gender was determined by checking genitals, and age was determined using three age ranges according to the teeth condition (milk teeth = cubs, definitive new teeth = juveniles, different degree of waste in teeth = adults).

Biometrics

Head and body length (BL, cm), tail length (TL, cm), and weight (W, g) were recorded to characterise the size of the different genet populations.

To quantify the sexual size dimorphism, we used the index proposed by Lovich & Gibbons's (1992), for each population and for all combined. This Sexual Dimorphism Index (SDI) is calculated as a ratio between the average size of the larger sex and that of the smaller sex adding one to situations where males are larger than females [SDI = (mean size of larger sex/mean size of smaller sex) +1].

To test if the body size varied across populations, we calculated two values analogously to SDI following Blanckenhorn et al. (2006): to test for Rensch's rule, we used the reduced major axis (RMA) slope which can be estimated using the ratio of male to female standard deviations, i.e., RMA = [(SD of larger sex/ SD of smaller sex)/(size of larger sex/size of smaller sex)] -1; and to test for Bergman's rule we calculated the Bergman clines using the corrected slope ratio (CRS), that is sex-specific latitudinal slopes, i.e. CRS = [(slope of the larger sex/slope of smaller sex) / (size of the larger sex/size of smaller sex)] -1. Both values correct the scaling effect with sexual dimorphism neutralizing it in a manner equivalent to log-transforming the original data (Blanckenhorn et al. 2006). According to those authors the Rensch's rule holds when RMA (which is scaled for the degree of dimorphism) is greater than zero.

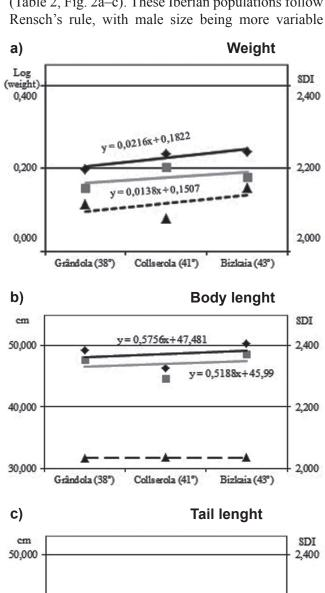
Statistics

Normality and homogeneity of variance were tested using the Kolmogorov-Smirnov and Levene's test (Krebs 1989). Body length for the Grândola population did not fulfil the latter, and therefore was log-transformed (Log10). Inter-gender differences in biometrical variables (body length, tail length and weight) at population level were tested with a Student's t-test. To avoid bias due to differences in developmental stages at capture (Thom et al. 2004), cubs and juveniles were not included in the analyses. To test for differences between the proportion of each sex among the three populations, a contingency table with a chi-square test was used (Zuur et al. 2007). A multivariate analysis of variance (MANOVA) was used to evaluate differences in body size and weight of Iberian genets among sexes and geographical areas.

Results

The proportions of males and females in the three studied populations were not significantly different $(\chi^2 = 0.570, df = 2, p = 0.752)$ and therefore the influence of sample size was considered negligible, allowing us to pool the data for further analysis. For the three body measurements taken, males were

bigger than females (Table 1), yielding a positive SDI (Table 2, Fig. 2a-c). These Iberian populations follow



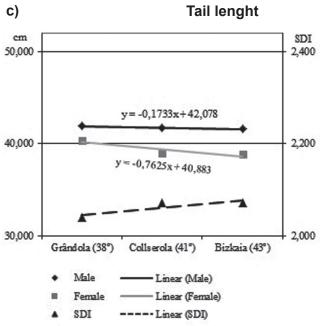


Fig. 2. Bergman's slopes for weight (a), body (b) and tail length (c), and their Sexual Dimorphism Index (SDI) among the studied genet populations.

Table 1. Basic statistics and statistical tests of the body size variables for the three genet populations and the total of Iberian genets. (BL = head and body length; TL = tail length; W = weight).

	BL (cm)	TL (cm)	W (g)	
Males				
Biscay $(n = 11)$	$(scay (n = 11))$ 50.7 ± 2.8		1745 ± 156	
Collserola $(n = 6)$	47.1 ± 1.2	42.7 ± 2.3	1908 ± 150	
Grândola (n = 15)	49.2 ± 3.5	41.9 ± 2.0	1580 ± 234	
TOTAL (n = 32)	49.3 ± 3.2	41.9 ± 1.8	1698 ± 229	
Females				
Biscay $(n = 10)$	48.4 ± 3.0	39.9 ± 1.7	1529 ± 158	
Collserola $(n = 9)$	45.2 ± 1.4	38.9 ± 3.3	1633 ± 164	
Grândola (n = 16)	47.7 ± 2.1	40.3 ± 1.6	1420 ± 185	
TOTAL (n = 35)	47.3 ± 2.5	39.6 ± 2.2	1506 ± 190	
Males – females				
Biscay	t = 1.763	t = 3.988**	t = 3.135*	
Collserola	t = 2.657*	t = 2.384*	t = 3.278**	
Grândola	t = 1.418	t = 2.462*	t = 2.112*	
TOTAL	t = 2.941*	t = 4.699***	t = 3.749**	

than female size, yielding a RMA greater than zero for all measurements (Table 3). Moreover, male Bergman clines are steeper than those of females (Table 3), confirming this higher variability in males.

When testing sexual dimorphism for all populations combined, all measurements are statistically dimorphic (Table 1). However, only tail length and weight were significantly dimorphic variables in the three studied populations when tested separately (Table 1). Weight was the most dimorphic feature (Table 2) with males being 11 to 17% heavier than females depending on the study area.

We found significant differences among populations in body length and weight (Table 4), and the same applies when considering the three populations together while comparing the gender; however, no population effect was detected in the sexual dimorphism (Table 4).

Table 2. Sexual dimorphism index (SDI) in the three genet populations. (BL = head and body length; TL = tail length; W = weight).

	BL	TL	W	
Biscay	2.047	2.040	2.141	
Collserola	2.042	2.098	2.267	
Grândola	2.031	2.040	2.113	
TOTAL	2.043	2.060	2.127	

Table 3. Body size parameters for Iberian Genets (following Blanckenhorn et al. 2006): Reduced major axis (RMA) and corrected slope ratio (CRS). (BL = head and body length; TL = tail length; W = weight).

	RMA	CRS	
BL	1.961	2.073	
TL	1.195	1.214	
W	1.918	2.595	

Table 4. Effect of location and gender in the size and weight of common genets tested by Multivariate Analysis of Variance (MANOVA). (BL = head and body length; TL = tail length; W = weight).

	BL		TL		W	W	
	F	P	F	P	F	P	
Location	6.787	0.002	1.843	0.167	12.313	< 0.001	
Sex	5.492	0.022	2.963	0.090	22.741	< 0.001	
Location*sex	0.022	0.978	1.056	0.354	0.647	0.527	

Discussion

Size variation and sexual dimorphism in carnivores has been explained with hypotheses based on biogeography and sexual selection (Ralls & Harvey 1985, Meiri & Dayan 2003, Diniz-Filho et al. 2007). Iberian genets seem to follow Bergman's and Rensch's rules, but as our results are based in only three populations, they should only be seen as indicative

of the geographical variations. Genets body weight and length show a positive slope with increasing latitude (tail length did not differ among locations), showing greater variation in male size, indicating that both rules may be related at the species level (Blanckenhorn et al. 2006). Although it is usually accepted that Rensch's rule can be applied to interspecific variation in sexual size dimorphism but not to intra-specific or among population variation, some exceptions were already detected (e.g. Young 2005). These exceptions are usually related with a stronger directional sexual selection on male body size than fecundity selection on female body size or with constrains of environmental factors (Blanckenhorn et al. 2006).

Interestingly, we found that sexual dimorphism indexes are maintained without variability (no statistical differences) in the three studied populations, independent of the morphometric differences detected among them. Whereas the body structure of genets in the Iberian Peninsula has adapted to local environmental conditions and available energy (Webster et al. 2004), the mechanisms involved in maintaining the sexual dimorphism seem to have remained invariable even considering populations separated more than 500 km among them. This adaptation to different local environmental conditions is remarkable if we consider that most likely common genets have only recently been introduced into Europe and descend from a reduced number of individuals (Gaubert et al. 2009). There are significant correlations between body size and the environment which support the idea that Darwinian adaptation can explain body size evolution expressed both as an effect of niche conservatism (phylogenetically structured environmental variation) and as unique and independent adaptive responses each species/populations to environmental conditions (Webster et al. 2004, Diniz-Filho et al. 2007). Climate affects animals' body length and weight, which increase towards northern and colder climate areas. Rodríguez et al. (2006) suggested that in lower latitude areas, topography, which influences habitat complexity and species distribution and abundance may have a greater role in constraining body sizes. As regards Iberian genets, we believe that both mechanisms might be constraining their body size: temperature would induce greater sizes (as defined by the Bergmans' rule), but since we are dealing with southern European populations, we think that prey availability (especially rodents, the main prey of genets; Rosalino & Santos-Reis 2002, Carvalho & Gomes 2004, Barrientos & Virgós 2006) which is positively correlated with body size (Yom-Tov & Yom-Tov 2004), may be also influencing our results. Moreover, the fact that several independent introductions events occurred in Iberia in different locations throughout the Mediterranean Basin (Gaubert et al. 2009), with the consequent dispersion, might also have contributed to the registered different genets body sizes throughout Iberia.

As regards inter-gender differences, most small carnivores present an evident sexual dimorphism, males being bigger than females (Moors 1980, Dayan et al. 1989, Lynch & O'Sullivan 1993, Dayan & Simberloff 1994, Holmes & Powell 1994, De Marinis 1995, Lynch & Hayden 1995, Macdonald 2002, Thom et al. 2004, Wisely et al. 2005). Genets are no exception and previous studies (e.g. Saint-Girons 1973, Delibes 1974, Calzada 1998, Lariviére & Calzada 2001, Rosalino et al. 2005), as well as our results, have demonstrated that they follow this pattern, although dimorphism seems to be lower than that observed in other species of small carnivores, namely mustelids (Dayan et al. 1989, Dayan & Simberloff 1994, De Marinis 1995, Thom et al. 2004, Wisely et al. 2005). Several theories have been put forward to explain sexual dimorphism. On the one hand, it may be driven by competition between males for the access to females, leading into different spatial distribution and home range sizes between sexes (Lynch & O'Sullivan 1993). However, the spacing behaviour of genets follows a contrasting pattern in the Iberian Peninsula: in the North, male genets have significantly larger home range than females (Zuberogoitia et al. 2002, Camps & Llimona 2004, Zuberogoitia & Zabala 2004) whereas in the South, male and female home range sizes are similar (Palomares & Delibes 1994, Santos-Reis et al. 2004). Indeed, research on small carnivores shows that sexually dimorphic species have different microhabitat preferences (Zabala et al. 2007a, b). This last issue remains unstudied in most small carnivores, but it could be an important factor for home range sharing between conspecifics of opposite sexes. On the other hand, it has been proposed that males are expected to be larger than females as a means to reducing intraspecific competition for food (Dayan et al. 1989, Dayan & Simberloff 1994, Thom et al. 2004). The diet of genets in Iberia is based on the consumption of fruit, small mammals, birds, arthropods, amphibians and reptiles (Virgós et al. 1999, Rosalino & Santos-Reis 2002, Carvalho & Gomes 2004, Barrientos & Virgós 2006, Santos et al. 2007) but there are no sex-specific investigations. Zalewski (2007) however proved that contrarily to that expectation, despite male pine martens (Martes martes) being heavier than females they did not consistently consume larger prey than females. The dimorphism in prey size in male and female diets and food niche partitioning depended on rodent abundance and geographical locations. Zalewski (2007) suggested that neither prey composition nor prey size alone explain the direction of size dimorphism in the pine marten. Bolnick & Doebeli (2003) stated that although resource partitioning between sexes has been observed in carnivores, such dimorphism may be the result of sexual selection instead of ecological character displacement. For instance, sexual selection on body size could lead indirectly to resource partitioning, because the relatively larger sex can consume larger prey. Therefore, sexual dimorphism is more likely to be caused by different selective forces acting on the sexes separately or by a combination of factors like behaviour, habitat use and morphological constraints (Zalewski 2007). Sexual selection and ecological interactions are not mutually exclusive and might interact synergistically during the evolution of sexual dimorphism (Bolnick & Doebeli 2003). As regards Iberian genets, the fact that the degree of sexual dimorphism is smaller than in other small carnivores suggests that the importance of factors driving it is

not as acute as in the others. Notwithstanding, the fact that it is constant among populations shows that the causes are present and acting throughout the southwestern European range with strength enough to maintain it. Further research is therefore needed to fully understand these causes.

Acknowledgements

Animal capture was permitted with the appropriate licence from Regional Council of Biscay's Conservation and Nature Reserves Area, and the Portuguese Institute for Nature Conservation and Biodiversity (ICNB). Cristina Rodriguez-Refojos is funded by the Education, Universities and Research Department of the Basque Government with a PhD grant, and Luis Miguel Rosalino was funded by the Fundação para a Ciência e Tecnologia (Post-Doc grant SFRH/BPD/14435/2003). We are also grateful for the Portuguese financial support given by FCT and FSE (III Quadro Comunitário de Apoio) in the frame of the research contract PRAXIS/PCNA/C/ BIA/105/96). Thanks are also due to A. Azkona, B. Pinto, C. Espírito-Santo, F. Loureiro, H. Costa, H. Matos, I. Pereira, M.J. Cruz, M. Mota, S. Lourenço, S. Domingos and J.T. Marques for their work and assistance in the fieldwork.

Literature

- Aihartza J.R., Zuberogoitia I., Camacho-Verdejo E. & Torres J.J. 1999: Status of carnivores in Biscay (N Iberian Peninsula). *Misc. Zool. 22: 41–52*.
- Barrientos R. & Virgós E. 2006: Reduction of potential food interference in two sympatric carnivores by sequential use of shared resources. *Acta Oecol.* 30: 107–116.
- Blanckenhorn W.U., Stillwell R.C., Young K.A., Fox C.W. & Ashton K.G. 2006: When Rensch meets Bergmann: does sexual size dimorphism change systematically with latitude? *Evolution 60: 2004–2011*.
- Bolnick D.I. & Doebeli M. 2003: Sexual dimorphism and adaptative speciation: two sides of the same ecological coin. *Evolution* 57: 2433–2449.
- Calzada J. 1998: Gineta comun, Genetta genetta (Linnaeus, 1758). Galemys 10: 3–11.
- Camps D. & Llimona F. 2004: Space use of common genets *Genetta genetta* in a Mediterranean habitat of northeastern Spain: differences between sexes and seasons. *Acta Theriol.* 49: 491–502.
- Carvalho J.C. & Gomes P. 2004: Feeding resource partitioning among four sympatric carnivores in the Peneda-Gerès National Park (Portugal). *J. Zool. 263: 275–283*.
- Correia A.I. & Santos-Reis M. 1999: Área de estudo. In: Santos-Reis M. & Correia A.I. (eds.), Caracterização da flora e da fauna do montado da Herdade da Ribeira Abaixo (Grândola Baixo Alentejo). *Centro de Biologia Ambiental, Lisboa, Portugal: 5–8*.
- Costa H. & Santos-Reis M. 2002: Use of middens by the common genet (*Genetta genetta* L.) and its relation with the landscape structure in Grândola Mountain (SW Portugal). *Revista Biol. (Lisboa)* 20: 135–145.
- Costa A. & Pereira H. 2007: Montados sobreirais: Uma espécie duas perspectivas. In: Silva J.S. (ed.), Os montado: Muito além das árvores. *FLAD*, *LPN* and *Pública*, *Lisboa*: 17–37.
- Dayan T. & Simberloff D. 1994: Character displacement, sexual dimorphism, and morphological variation among British and Irish mustelids. *Ecology* 75: 1063–1073.
- Dayan T., Simberloff D., Tchernov E. & Yom-Tov Y. 1989: Inter- and intra-specific character displacement in

- mustelids. Ecology 70: 1526-1539.
- De Marinis A.M. 1995: Craniometric variability of polecat *Mustela Putorius* L. 1758 from north-central Italy. *Hystrix (n.s.): Proc. II It. Symp. on Carnivores 7: 57–68.*
- Delibes M. 1974: Algunos aspectos del dimorfismo sexual en el cráneo de las ginetas españolas (*Genetta genetta*, L. 1758). *Doñana Acta Vertebrata 1: 255–268*.
- Diniz-Filho J.A.F., Bini L.M., Rodriguez M.A., Rangel T.F.L.V.B. & Hawkins B.A. 2007: Seeing the forest from the trees: partitioning ecological and phylogenetic components of Bergmann's rule in European Carnivora. *Ecography 30: 598–608*.
- Espírito-Santo C., Rosalino L.M. & Santos-Reis M. 2007: Factors affecting the placement of common genet latrine sites in a Mediterranean landscape in Portugal. *J. Mammal.* 88: 201–207.
- Gaubert P., Godoy J.A., Cerro I. & Palomares F. 2009: Early phases of a successful invasion: mitochondrial phylogeography of the common genet (*Genetta genetta*) within the Mediterranean Basin. *Biol. Invasions* 11: 523–546.
- Gittleman J.L. 1985: Carnivore body size: ecological and taxonomic correlates. *Oecologia (Berlin)* 67: 540–554.
- Holmes T. & Powell R.A. 1994: Morphology, ecology, and the evolution of sexual dimorphism in North American *Martes*. In: Buskirk S.W., Harestad A.S., Raphael M.G. & Powell R.A (eds.), Marten, sables and fishers: biology and conservation. *Cornell University Press, Ithaca:* 72–84.
- Krebs C.J. 1989: Ecological methodology. Harper Collins, New York.
- Lariviére S. & Calzada J. 2001: Genetta genetta. Mammalian species 680: 1–6.
- Livet F. & Roeder J.J. 1987: La Genette. In: Artois M. & Delattre P. (eds.), Encyclopédie des carnivores de France. Société Française pour l'Étude et la Protection des Mammiféres (SFEPM) 17: 1–33.
- Loureiro C.F.M. 2008: Time and space use of key resources by Eurasian badger (*Meles meles*) in a Mediterranean cork oak woodland: conservation implications. *PhD Thesis, University of Lisbon, Lisbon.*
- Lovich J.E. & Gibbons J.W. 1992: A review of techniques quantifying sexual size dimorphism. *Growth, Development and Aging 56: 269–281*.
- Lynch J.M. & O'Sullivan W.M. 1993: Cranial form and sexual dimorphism in the Irish otter (*Lutra lutra*). *Biol. and Environ.*: *Proc. R. Ir. Acad.* (*B*) 93: 97–105.
- Lynch J.M. & Hayden T.J. 1995: Genetic influences on cranial form: variation among ranch and feral American mink *Mustela vison* (Mammalia: Mustelidae). *Biol. J. Linn. Soc.* 55: 293–307.
- Maroco J. 2007: Análise estatística com utilização do SPSS. Edições Sílabo, Lisboa.
- Mcdonald R.A. 2002: Resource partitioning among British and Irish mustelids. J. Anim. Ecol. 71: 185–200.
- Meiri S. 2004: Carnivore body size: aspects of geographic variation. Tel-Aviv University, Tel-Aviv.
- Meiri S. & Dayan T. 2003: On the validity of Bergman's rule. J. Biogeogr. 30: 331–351.
- Moors P.J. 1980: Sexual dimorphism in the body size of mustelids (*Carnivora*): the roles of food habits and breeding systems. *Oikos 34: 147–158*.
- Palomares F. & Delibes M. 1994: Spatio-temporal ecology and behaviour of European genets in Southwestern Spain. *J. Mammal.* 75: 714–724.
- Ralls K. & Harvey P.H. 1985: Geographical variation in size and sexual dimorphism of North American weasels. *Biol. J. Linn. Soc.* 25: 119–167.
- Rodríguez M.Á., López-Sañudo I.L. & Hawkins B.A. 2006: The geographic distribution of mammal body size in Europe. *Global Ecol. Biogeogr.* 15: 173–181.
- Rodríguez M.Á., Olalla-Tárraga M.Á. & Hawkins B.A. 2008: Bergmann's rule and the geography of mammal body size in the Western Hemisphere. *Global Ecol. Biogeogr.* 17: 274–283.
- Rosalino L.M. 2004: Environmental determinants of badger (*Meles meles*) density and sociality in Mediterranean woodlands. *PhD Thesis. University of Lisbon, Lisbon.*
- Rosalino L.M. & Santos-Reis M. 2002: Feeding habits of the common genet *Genetta genetta* in a man-made landscape of central Portugal. *Mammalia 66: 195–205*.
- Rosalino L.M., Santos M.J., Domingos S., Rodrigues M. & Santos-Reis M. 2005: Population structure and body size of sympatric carnivores in a Mediterranean landscape of SW Portugal. *Revista Biol. (Lisboa) 23:* 135–146.
- Saint-Girons M.C. 1973: Les mammiféres de France et du Bénélux (faune marine exceptée). *Doin Éditeurs, Paris*. Santos M.J., Pinto B.M. & Santos-Reis M. 2007: Is trophic niche partitioning the solution for the coexistence

- of carnivores in a Mediterranean landscape of SW Portugal? WebEcology 7: 53-62.
- Santos-Reis M., Santos M.J., Lourenço S., Marques T., Pereira I. & Pinto B. 2004: Relationships between stone martens, genets and cork oak woodlands in Portugal. In: Harrison D.J., Fuller A.K. & Proulx G. (eds.), Martens and fishers (martes) in human-altered environments: an international perspective. *Springer-Verlag, New York:* 147–172.
- Sarmento P., Cruz J., Eira C. & Fonseca C. 2010: Habitat selection and abundance of common genets *Genetta* genetta using camera capture-mark-recapture data. *Eur. J. Wildl. Res.* 56: 59–66.
- Thom M.D., Harrington L.A. & Macdonald D.W. 2004: Why are American mink sexually dimorphic? A role for niche separation. *Oikos* 105: 525–535.
- Virgós E., Llorente M. & Cortés Y. 1999: Geographical variation in genet (*Genetta genetta* L.) diet: a literature review. *Mammal Rev. 29: 119–128*.
- Webster A.J., Gittleman J.L. & Purvis A. 2004: The life history legacy of evolutionary body size change in carnivores. *J. Evolution. Biol.* 17: 396–407.
- Wisely S.M., Santymire R.M., Livieri T.M., Marinari P.E., Kreeger J.S., Wildt D.E. & Howard J. 2005: Environment influences morphology and development for in situ and ex situ populations of the blackfooted ferret (*Mustela nigripes*). *Anim. Conserv. 8: 321–328*.
- Yom-Tov Y. & Yom-Tov S. 2004: Climatic change and body size in two species of Japanese rodents. *Biol. J. Linn. Soc.* 82: 263–267.
- Young K.A. 2005: Life history variation and allometry for sexual size dimorphism in Pacific salmon and trout. *Proc. R. Soc. Lond. B* 272: 167–172.
- Zabala J., Zuberogoitia I. & Martínez-Climent J.A. 2007a: Spacing pattern, intersexual competition and niche segregation in American mink. *Ann. Zool. Fenn.* 44: 249–258.
- Zabala J., Zuberogoitia I. & Martínez-Climent J.A. 2007b: Winter habitat preferences of feral American mink *Mustela vison* in Biscay, Northern Iberian Peninsula. *Acta Theriol.* 52: 27–36.
- Zabala J., Zuberogoitia I. & Martínez-Climent J.A. 2009: Testing for niche segregation between two abundant carnivores using presence-only data. *Folia Zool.* 58: 385–395.
- Zalewski A. 2007: Does size dimorphism reduce competition between sexes? The diet of male and female pine martens at local and wider geographical scales. *Acta Theriol.* 52: 237–250.
- Zuberogoitia I. & Zabala J. 2004: Territorial behaviour between male common genets. *Small Carnivore Conservation 31: 13–14.*
- Zuberogoitia I., Zabala J., Garin I. & Aihartza J.R. 2002: Home range size and habitat use of male common genets in the Urdaibai Biosphere Reserves, northern Spain. *Z. Jagdwiss.* 48: 107–113.
- Zuur A.F., Leno E.N. & Smith G.M. 2007: Analysing ecological data. Springer, New York.