

Four new species of Culcasia and Stylochaeton (Araceae) from tropical Africa

Author: Bogner, Josef

Source: Willdenowia, 41(1): 57-66

Published By: Botanic Garden and Botanical Museum Berlin (BGBM)

URL: https://doi.org/10.3372/wi.41.41106

BioOne Complete (complete.BioOne.org) is a full-text database of 200 subscribed and open-access titles in the biological, ecological, and environmental sciences published by nonprofit societies, associations, museums, institutions, and presses.

Your use of this PDF, the BioOne Complete website, and all posted and associated content indicates your acceptance of BioOne's Terms of Use, available at <u>www.bioone.org/terms-of-use</u>.

Usage of BioOne Complete content is strictly limited to personal, educational, and non - commercial use. Commercial inquiries or rights and permissions requests should be directed to the individual publisher as copyright holder.

BioOne sees sustainable scholarly publishing as an inherently collaborative enterprise connecting authors, nonprofit publishers, academic institutions, research libraries, and research funders in the common goal of maximizing access to critical research.

JOSEF BOGNER¹

Four new species of Culcasia and Stylochaeton (Araceae) from tropical Africa

Abstract

Bogner J.: Four new species of *Culcasia* and *Stylochaeton (Araceae)* from tropical Africa. – Willdenowia 41: 57–66. – Online ISSN 1868-6397; © 2011 BGBM Berlin-Dahlem. doi:10.3372/wi.41.41106 (available via http://dx.doi.org/)

Two species of *Culcasia, C. brevipetiolata* from Gabon and *C. linearifolia* from Gabon and Cameroon, and two new species of *Stylochaeton, S. pilosus* from Sierra Leone and *S. malaissei* from DR Congo, are described as new to science and illustrated. *C. brevipetiolata* is characterised by short petioles and leaf blades with a rounded base, *C. linearifolia* by linear leaf blades, *S. pilosus* by \pm rounded, abaxially hairy leaf blades and hairy petioles, and *S. malaissei* by leaf blades with a cuneate base.

Additional key words: aroids, taxonomy, Cameroon, DR Congo, Gabon, Sierra Leone

In the course of a revision of the aroid genus *Stylochae*ton Lepr., I found two undescribed species of that genus from Sierra Leone and from Shaba (formerly Katanga), DR Congo, during my visit to the herbarium of the Nationale Plantentuin in Meise (BR), Belgium, among the material preserved, and two undescribed species of *Culcasia* P. Beauv. in a loan of African aroids from the Herbarium Vadense in Wageningen (WAG), Netherlands. The relevant literature consulted includes Engler (1905), (1920), Andrews (1956), Hepper (1968), Knecht (1983), Mayo (1985), Ntépé-Nyamè (1988), Malaisse & Bamps (1994), Ittenbach & Thulin (1995), Mayo & al. (1997), Riedl (1997), Lecron & Malaisse (1999) and Govaerts & Frodin (2002). These new discoveries are described here.

Culcasia brevipetiolata Bogner, sp. nov.

Holotypus: Gabon, Wolem-Ntem, Cristal Mountains, Tschimbélé plantation, alt. c. 500 m, 0°37'N, 10°24'E, climbing herb, about 1 m high, climbing on dead tree trunk, leaves thin leathery, spathe pale green-yellow, fruits orange-red, 3.5.1990 (flowering and fruiting), *J. J. Wieringa* 829 (WAG). – Fig. 1–2. Planta scandens, glabra; internodia longa; petioli relative breves (1.8–2.6 cm longi), vagina longa (1.8–2 cm longa) et lata (0.4–0.5 cm lata); lamina foliorum ovata, basi rotundata et apice cuspidata; ovaria depresse globulata, stigma sessile; flos masculinus 3–4 staminibus instructus. Aliae species scandentes petiolis brevibus instructae a specie nova laminis foliorum rotundatis (*Culcasia rotundifolia*), laminis foliorum anguste ellipticis (*C. lanceolata*), laminis foliorum late ovatis (*C. parviflora*), internodiis hirsutis petiolis hirsutis laminis subtus hirsutis (*C. loukandensis*) differunt.

Plant climbing, about 1 m long (according to the collector's notes, but probably several metres long). *Stem* with long internodes, these 5–6 cm long and 2–3 mm in diam., a little thicker below the petioles. *Leaves* many on the shoot; *petiole* short, 1.8–2.6 cm long, including a sheath of $1.6-2 \times 0.4-0.5$ cm sometimes with short hairs in upper part, flattened, apex ± round, petiole above the sheath only 3–4 mm long and canaliculate with sharp margins, 1.5-1.8 mm in diam. *Leaf blade* ovate, oblique, thinly leathery (after the collector's notes), $7-8 \times 4-5$ cm, base

Downloaded From: https://bioone.org/journals/Willdenowia on 10 Aug 2024 Terms of Use: https://bioone.org/terms-of-use

Botanischer Garten München-Nymphenburg, Menzinger Str. 61–65, 80368 München, Germany & Botanische Staatssammlung München (M), Menzinger Str. 67, 80368 München, Germany.



Fig. 1. *Culcasia brevipetiolata* – holotype *Wieringa* 829 at WAG; insert bottom left: shoot apex with inflorescence (covered by label). – Photograph by F. Höck. Downloaded From: https://bioone.org/journals/Willdenowia on 10 Aug 2024 Terms of Use: https://bioone.org/terms-of-use

rounded to subcordate, apex acute to shortly cuspidate; venation reticulate, midvein strong, primary lateral veins 3-5(-6) on each side, running towards the apex, second order veins thinner and reticulated, third order veins much thinner and somewhat inconspicuous. Cata*phylls* c. 1×0.5 cm, apex acute. Peduncle 1.3-1.5 cm long and 1.5-1.8 mm in diam. Spathe not constricted, ± boat-shaped, pale green-yellow (after the collector's notes), 1.2–1.5 cm long, apex acute. Spadix c. 1 cm long and c. 3 mm in diam.; female zone 3-4 mm long and c. 4 mm in diam., female flowers 8-9 in two spiral rows; male zone 6-7 mm long and 3-4 mm in diam. Flowers unisexual: male flowers 1.6-2 mm in diam. (viewed from above), consisting of 3-4 stamens; female flowers 1.8-2 mm in diam. (viewed from above), ovary depressed-globose, 1.6-2 mm in diam., stigma sessile, 1.2-1.4 mm in diam., slightly lobed, dark coloured. Berry depressed-globose, 8-10 mm in diam., orange-red (after the collector's notes), with persistent stigma remnant.

Distribution. — This species is only known from the type collection made in NW Gabon.

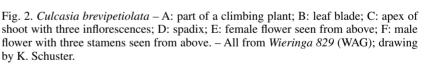
Relationship. — *Culcasia brevipet-iolata* is characterised by ovate leaf blades and relatively short petioles.

Most species of *Culcasia* have long petioles, only the following climbing species also have short petioles but they differ in their leaf blades: *C. rotundifolia* Bogner has round leaf blades, *C. lanceolata* Engl. narrowly elliptic leaf blades, *C. parviflora* N. E. Br. broadly ovate leaf blades and *C. loukandensis* Pellegr. has abaxially hairy leaf blades and also hairy petioles and internodes.

Culcasia linearifolia Bogner, sp. nov.

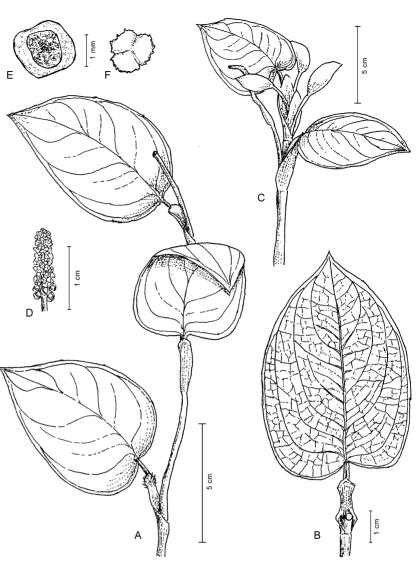
Holotypus: Gabon, 1.5 km SSE of Tschimbélé, primary forest, alt. c. 600 m, 0°36'N, 10°24'E, herb 30 cm high, leaves thin leathery, fruits orange, 7.5.1990 (fruiting), *J. J. Wieringa* 848 (WAG). – Fig. 3–4.

Planta terrestris non scandens, erecta, radicibus rigidis; petioli breves (2–2.5 cm longi), vagina apice acuta; lamina foliorum linearis interdum subobliqua, 16–24 cm longa et 1.8–3 cm lata, basi cuneata, apice acuta; baccae Downloaded From: https://bioone.org/journals/Willdenowia on 10 Aug 2024 Terms of Use: https://bioone.org/terms-of-use



depresse globulatae; semina ovoidea vel ellipsoidea, testa scabra. *Culcasia linearifolia* differt a speciebus ceteris generis lamina foliorum lineari.

Plant terrestrial, stem upright, 12–18 cm long and 0.3–0.4 cm in diam., with several very strong, straight, wire-like roots orientated downwards, 10–15 cm long and c. 2 mm in diam., divided after reaching the forest floor into \pm horizontally oriented roots of second order c. 1 mm in diam., and further thinner third order roots. *Internodes* 2–3 cm long. *Leaves* several, 7–8; *petiole* 2–3 cm long and 1.2–1.5 mm in diam., above the sheath 0.5–1(–1.4) cm long, sheath 2–2.5 × 3–3.5 mm, ending in a free, acute apex of 3–4 mm length; *leaf blade* very narrowly oblong to linear, sometimes slightly oblique, leathery, dull dark green above and much paler green underneath (after the collector's notes), (14–)16–24 × (1.2–)1.8–3 cm, base cuneate, apex acute and often slightly curved; *venation*



Culcasia l'inearifolia Bogner

Det. - rev. J. Bognet München g. 2. 2011



ENSE (WAG)

VAG

HERBIER NATIONAL DU GABON (LBV)

-0

Minchen

Centre National de la Recherche Scientifique et Technologique (CENAREST) Récolteurs: ...J.J.Wieringa... 7-5-1990 N1-010

	140. 0 10	. u.u.	
		Arac.	

1.5 km. SSE of Tchimbélé.Primary forest. Alt.:± 600 m. 10 24 E., 0 36 N. Herb. 30 cm. high. Leaves thin leathery. Fruits broadly ovate, 15x18 mm. . orange.

Det .:

Mission botanique en coopération avec Herbarium Vadense (WAG) de l'Université d'Agriculture, Wageningen, Pays Bas.

Fig. 3. Culcasia linearifolia - holotype Wieringa 848 at WAG; insert: infructescence (partly covered by label). - Photograph by F. Höck.

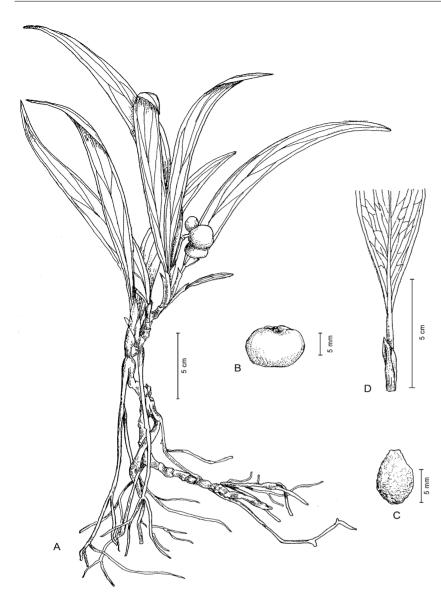


Fig. 4. *Culcasia linearifolia* – A: whole plant; B: berry; C: seed; D: petiole and base of leaf blade (somewhat wider than in the holotype). – A–C from *Wieringa 848* (WAG), D from *J. J. de Wilde & al. 10051* (WAG); drawing by K. Schuster.

reticulate, midvein strong, primary lateral veins 3-4 on each side and running towards the apex, second order veins thinner, reticulate, third order veins very thin and inconspicuous. *Inflorescence* unknown. *Infructescence* \pm flat with only a few fruits, without any spathe remnants; *peduncle* c. 3 cm long and 1-1.2(-1.5) mm in diam.; *berries* few, only 2–4, globose to depressedglobose, orange, 0.8-1.2 cm in diam., with persistent stigma remnant of c. 1.5 mm in diam., stigma sessile; *seeds* 1–3 in each berry, ellipsoid to ovoid, 6–7 mm long and c. 5 mm in diam., testa scabrous and dark coloured.

Further specimens seen. — GABON: Cristal Mountains, about 3 km along the road from Tschimbélé to Kinguélé, alt. c. 550 m, herb growing on forest floor in old secondary forest, fruits orange, globose, flattened above, Downloaded From: https://bioone.org/journals/Willdenowia on 10 Aug 2024 Terms of Use: https://bioone.org/terms-of-use

Stylochaeton pilosus Bogner, sp. nov.

Holotypus: Sierra Leone, Njala, 7.1940, J. C. Deighton 3960 (BR; isotypus: K). – Fig. 5–6.

Lamina foliorum rotunda vel subrotunda $(5-7\times4-5.5 \text{ cm})$, supra glabra, subtus pilosa, apice cuspidata; spatha basi latior ad apicem versus constanter attenuata non constricta, apertura lateralis rimiformis; perigonium florum feminorum urceolatum, perigonium florum masculorum humile patelliforme. *Stylochaeton zenkeri* differt a *S. pilosus* laminis foliorum ovatis vel ellipticis $(7.5-20 \times 4-11 \text{ cm})$ totis glabris.

Rhizome creeping, 2.5-3 cm long (and more?) and 3-4 mm in diam. *Leaves* one or two only; *petiole* 8-12(-13) cm long and c. 2 mm in diam., with short

13 ×16 mm, leaves thick leathery, dull dark green above, beneath dull, much paler green, 14.12.1989 (fruiting), *J. J. de Wilde & al. 10051* (WAG).

CAMEROON: Colline Ongogo près Mbanga, km 81 route Kribi–Nkolbewa, prés sous-préfecture Akom, fruits, Avril, *Letouzey 9480* (P, YA).

Distribution. — The species is known so far from NW Gabon and SW Cameroon.

Relationship. — Culcasia linearifolia is closely related to C. panduriformis Engl. & K. Krause, but the latter has panduriform leaf blades, whereas the new species has always linear leaf blades and is the only species in this genus with such a leaf shape. Ntépé-Nyamè (1988: 80, fig 34.1-2, 99, fig. 34.3) has treated and illustrated both species in the "Flore du Cameroun" together as C. panduriformis, but fig. 34.3 actually shows the new species C. linearifolia. The specimen J. J. de Wilde & al. 10051 has somewhat broader leaf blades, $19-23 \times 3$ cm (with a length/width ratio of 7:1), the specimen J. J. Wieringa 848 has narrower leaf blades, $17-22 \times$ 1.5-2 cm (with a length/width ratio of 11 : 1); the specimen Letouzey 9480 is of the narrow leaf type. In all three specimens the leaf blades are somewhat falcate with slightly curved apices, which is also never the case in C. panduriformis.



Fig. 5. *Stylochaeton pilosus* – holotype *Deighton 3960* at BR; a: inflorescence enlarged in detail; b: surface of dry pollen, scale bar = 1 µm. – Photographs by F. Höck, SEM micrograph (b) by M. Hesse & S. Ulrich. Downloaded From: https://bioone.org/journals/Willdenowia on 10 Aug 2024 Terms of Use: https://bioone.org/terms-of-use

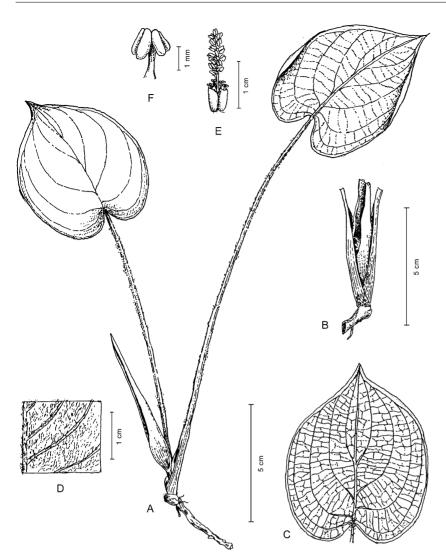


Fig. 6. *Stylochaeton pilosus* – A: whole plant; lower part of plant with a young spathe in the centre; C: leaf blade: D: part of lower side of the leaf blade showing the hairs; E: spadix; F: stamen. – A–F from *Deighton 3960* (BR); drawing by K. Schuster.

hairs, sheath 2-3 cm long; *leaf blade* broadly ovate, green above and greyish green underneath, $5-7(-8) \times$ 4-5.5(-6.5) cm (one leaf blade 10×7.5 cm, *Deighton* 3960, K), base cordate, apex shortly cuspidate; venation reticulate, midvein strong, primary lateral veins 4-5(-6)on each side and running towards the apex, second order veins thinner and between the primary ones and forming a net together with the third order veins, blade glabrous on upper side but hairy (pilose) underneath, whole lower side covered with hairs but midvein and primary lateral veins more strongly hairy. Cataphylls 1.3-2 cm long, membranaceous. Inflorescence solitary; peduncle short, c. 1 cm long and c. 1.5 mm in diam.; spathe not constricted, 3.8-4.2 cm long, broader at base and c. 5 mm in diam., then narrowing towards the apex and ending in a point, upper part of spathe slightly twisted and opening by a lateral slit; spadix c. 1.2 cm long; female zone consisting of only one whorl of 5-6(-7) female flowers, sepa-Downloaded From: https://bioone.org/journals/Willdenowia on 10 Aug 2024 Terms of Use: https://bioone.org/terms-of-use

rated from the male zone by a naked axis of c. 2 mm length; male zone cylindric, 6-7 mm long and c. 2 mm in diam., apex rounded, densely covered by male flowers. Flowers unisexual; female flowers 3.5-4 mm tall, perigone urceolate, c. 3 mm tall and c. 1.5 mm in diam., margin of perigone somewhat thickened and papillose; style and stigma exserted from the perigone; stigma disk-like, c. 0.7 mm in diam., dark coloured; style altogether c. 2 mm long, exserted above the perigone for c. 1.5 mm, c. 0.3 mm in diam.; ovary c. 1 mm in diam.; male flowers with a patelliform perigone, stamens c. 1.2 mm long, filament somewhat wider at base, 0.6-0.7 mm long, thecae ellipsoid, c. 0.7 mm long and c. 0.5 mm in diam., opening by a longitudinal slit; pollen ellipsoid, inaperturate, c. 40 µm long and 28 µm wide, exine reticulate. Infructescence with a peduncle 1.8 cm long, without any remnants of the spathe, one specimen (Deighton 3960, K) with two berries only; $berry \pm$ globular with a broadly acute apex, c. 5 mm in diam.

Further specimen seen. — Sierra Leone: Robat, near Rokup, frequent along path through high bush, 6.8.1935 (flowering and fruiting), *J. C. Deighton 3021* (K).

Distribution. — *Stylochaeton pilosus* is only known from Sierra Leone and two collections made by J. C. Deighton in 1935 and 1940.

Relationship. — *Stylochaeton pilosus* is closely related to *S. zenkeri* Engl.; the latter differs by ovate to elliptic leaf blades with a length/width ratio of (1.8-)2:1(leaf blades 7.5-20 × 4-11 cm) and completely glabrous leaves, whereas *S. pilosus* has ± round leaf blades with a ratio of 1:1 to 1.2:1 (5-6.5 × 4-5.5 cm) and its petioles and abaxial leaf faces are hairy. Both species flower contemporaneously with the leaves. *S. zenkeri* is evergreen and it seems that also *S. pilosus* has no dormant stage as do most of the other species of this genus.

Stylochaeton malaissei Bogner, sp. nov.

Holotypus: [DR Congo, formerly Zaire], Shaba [formerly Katanga], environ Gombela, 13.11.1981 (fruiting), alt. 960 m, sur haute termitière près d'un dembo, *F. Malaisse 12174* (BR). – Fig. 7–8.



Fig. 7. Stylochaeton malaissei – holotype Malaisse 12174 at BR. – Photograph by F. Höck. Downloaded From: https://bioone.org/journals/Willdenowia on 10 Aug 2024 Terms of Use: https://bioone.org/terms-of-use

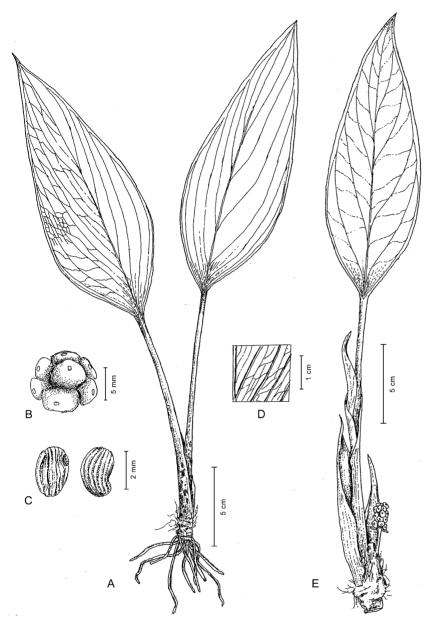


Fig. 8. *Stylochaeton malaissei* – A: whole plant; B: infructescence; C: two seeds; D: part of leaf blade showing venation; E: whole plant with immature infructescence. – A–D from *Bamps & Malaisse 8450* (BR), E from *Malaisse 12174* (BR); drawing by K. Schuster.

Petioli longi in parte inferiore maculati; lamina foliorum lanceolata, basi cuneata, apica acuta; baccae depresse globulatae; semina ellipsoidea, testa costata atrobrunnea, endospermio laete albo, embryone parvo. *Stylochaeton malaissei* differt a *S. shabaensis* laminis foliorum basi cuneatis; in *S. shabaensis* in contrario basi truncatis vel cordatis.

Plant with dormant stage; 40–50 cm tall, with fibrous cataphyll remnants at base. *Rhizome* erect, 2–4 cm long and 1–1.4 cm in diam., with very thick roots (tuberous after the collector's notes). *Leaves* only one to two or three; *petiole* (17–)20–30 cm long, above 3–4 mm in diam. and in basal part (including sheath) 5–10 mm Downloaded From: https://bioone.org/journals/Willdenowia on 10 Aug 2024 Terms of Use: https://bioone.org/terms-of-use

30.1.1986 (fruiting and sterile), *P. Bamps & F. Malaisse* 8450 (BR).

Distribution and ecology. — *Stylochaeton malaissei* is only known from Shaba, formerly Katanga, DR Congo, and from only two collections. One was made in a "dembo", which is a seasonally flooded (during 2 to 5 months) savannah with a particular flora.

Relationship. — *Stylochaeton malaissei* is closely related to *S. shabaensis* Malaisse & Bamps from the same area, but the former differs by leaf blades with a cuneate base, whereas *S. shabaensis* has leaf blades with a truncate to subcordate or cordate base.

65

lower part maculate, upper part of petiole green; leaf blade lanceolate, $18-23 \times 5-7.5$ cm, base cuneate, apex acute; venation reticulate, midvein very well-developed, primary lateral veins 6-7 on each side and running towards the apex, second order veins thinner and between the primary ones, forming a \pm irregular net, with very thin third order veins between them. Cataphylls 5-9.5 cm long, apex acuminate, outside maculate and inside uniformly light coloured (whitish). Inflorescence unknown. Infructescence \pm hypogeous (after the collector's notes), somewhat ellipsoid, c. 1.3 cm long and 0.8 (immature?)-1.4 cm in diam., with three (or two) spiral rows of fruits, without any spathe remnants; peduncle short, 2-2.5 cm long and 2-3 mm in diam.; berries c. 15 in one infructescence (in one specimen only 10-12); *berry* \pm globose to somewhat depressed-globose, white (after the collector's note), 3-4 mm (immature?) or 5-6(-7) mm in diam., with short style and stigma remnant somewhat sunken in the centre, style c. 0.5 mm long, stigma (0.8-)1-1.2(-1.4) mm in diam.; seed ellipsoid to ovoid, 2.4-2.6 mm long and c. 1.5 mm in diam., testa costate and dark brown, endosperm copious and pure white, embryo small.

Further specimen seen. — DR Congo: Shaba, Lubudi–Nguba, km 81 (zone Lubudi), 26°27'E, 10°07'S, alt. 1080 m, forêt claire sur latérite, plante à racine tubéreuses, de 50 cm haute, fruits blancs, hypogés,

Concluding remarks

All four aroid species are described and known to me only from herbarium specimens, therefore no colours are given for their parts, except those taken from the collectors' notes on the label. Not all species are completely known, some being preserved only in flower and others only in fruit.

The *Stylochaeton* species for which new collections are most needed are *S. grandis* N. E. Br. from Ethiopia, of which no leaves are known with certainty, and *S. oligocarpus* Riedl from Ethiopia and Somalia, of which only two fruiting specimens are known. The latter two species are seasonally dormant and flower before the leaves appear, hence inflorescences and leaves never appear together. The only way to obtain complete material is therefore visiting a known locality at two different seasons or by growing living plants and observing them in cultivation, e.g. in botanical gardens.

Stylochaeton kerensis N. E. Br. from southern Sudan (Darfur) and Ethiopia is only a synonym of the widespread *S. hypogaeus* Lepr., which is characterised by hastate leaf blades and distributed in the drier areas south of the Sahara from W Africa to Chad, Sudan and Ethiopia. The species illustrated by Govaerts & Frodin (2002: 497) under the name *S. hypogaeus* and apparently drawn from the holotype of *S. warneckei* Engl. does not represent this species but *S. lancifolius* Kotschy & Peyr., of which *S. warneckei* is a synonym.

Only one *Stylochaeton* species, *S. zenkeri*, is known from Gabon where it is a common evergreen species in the rainforest.

Acknowledgements

I would like to thank very much Prof. Dr M. Hesse and Ms Silvia Ulrich, Wien, for the SEM micrograph of the pollen of *Stylochaeton pilosus*, Dr H. Roessler, München, for the translation of the diagnoses into Latin, Ms Kerstin Schuster, München, for the drawings, Mr F. Hoeck, München, for the photographs of the herbarium specimens, and Dr P. Bamps and Dr P. Stoffelen, Meise, for their help during my visit in the herbarium BR.

References

- Andrews F. W. 1956: Flowering plants of the Sudan **3.** Arbroath: T. Buncle & Co.
- Engler A. 1905: *Araceae-Pothoideae*. In: Engler A. (ed.), Das Pflanzenreich **21.** Leipzig: Engelmann.
- Engler A. 1920: Araceae-Aroideae und Araceae-Pistioideae. – In: Engler A. (ed.), Das Pflanzenreich 73. – Leipzig: Engelmann.
- Govaerts R. & Frodin D. G. 2002: World checklist and bibliography of *Araceae* (and *Acoraceae*). – Kew: Royal Botanic Gardens.
- Hepper F. N. 1968: Araceae. Pp. 112–127 in: Hutchinson J. & Dalziel J. M., Flora of West Tropical Africa, ed. 2, 3(1). – London: Crown Agents for Oversea Governments and Administrations.
- Ittenbach S. & Thulin M. 1995: *Araceae*. Pp. 20–23 in: Thulin M., Flora of Somalia **4.** – Kew: Royal Botanic Gardens.
- Knecht M. 1983: Contribution à l'étude biosystématique des répresentants d'Aracées de la Côte d'Ivoire. Monogr. Phanerog. **17.**
- Lecron J.-M. & Malaisse F. 1999: Les *Araceae* du Haut Katanga (République démocratique du Congo). – Bull. Jard. Bot. Nat. Belgique **67:** 289–334.
- Malaisse F. & Bamps P. 1994: Révision du genre Stylochaeton (Araceae) au Shaba (Zaire). – Bull. Jard. Bot. Nat. Belg. 63: 69–79.
- Mayo S. J. 1985: *Araceae*. In: Polhill R. M. (ed.), Flora of Tropical East Africa. Rotterdam: Balkema.
- Mayo S. J., Bogner J. & Boyce P. C. 1997: The genera of *Araceae*. – Kew: Royal Botanic Gardens.
- Ntépé-Nyamè C. 1988: Aracées. In: Satabié B. & Morat P. (ed.), Flore du Cameroun **31.** – Yaoundé: Ministère de la Recherche Scientifique et Technique (MINREST).
- Riedl H. 1997: Araceae. Pp. 33–50 in: Edwards S., Demissew S. & Hedberg I. (ed.), Flora of Ethiopia and Erithrea 6. – Addis Ababa: National Herbarium, Addis Ababa University & Uppsala: Department of Systematic Botany, Uppsala University.