Waterbirds 44(1) – March 2021 – Electronic supplement

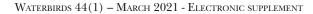
EUN-HONG LIM^{1,3}, MAN-SEOK SHIN², HAE-JIN CHO¹, IN-KYU KIM¹, YONG-UN SHIN¹, HONG-SHIK OH³ AND EUN-JAE LEE^{4,*}

Migration and Home Range of the Grey Heron (*Ardea cinerea*) in the Republic of Korea

Electronic supplement to: Eun-Hong Lim, Man-Seok Shin, Hae-Jin Cho, In-Kyu Kim, Yong-Un Shin, Hong-Shik Oh and Eun-Jae Lee. 2021. Migration and Home Range of the Grey Heron (Ardea cinerea) in the Republic of Kore**a**. Waterbirds 44: 93-97.

Appendix

Home ranges of four Grey Herons (*Ardea cinerea*) tracked in Republic of Korea during breeding season (March - September 2016), based on Minimum Convex Polygon Method (MCP) and 90%, 70%, and 50% Kernel Density Estimation (KDE).



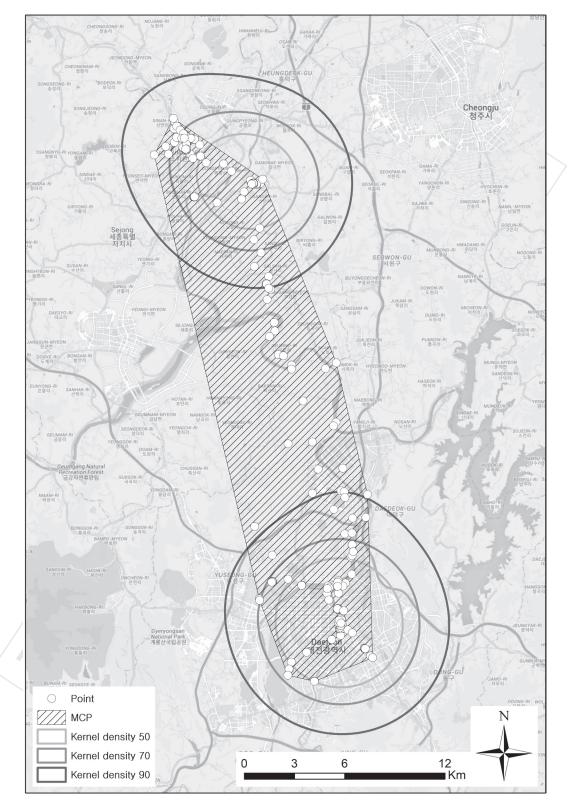


Figure A1. Grey Heron 1501 breeding home range in Republic of Korea, 15 March - 8 July 2016 (MCP = 223.7 km²; KDE: 90% = 203.3 km², 70% = 94.9 km², 50% = 51.1).

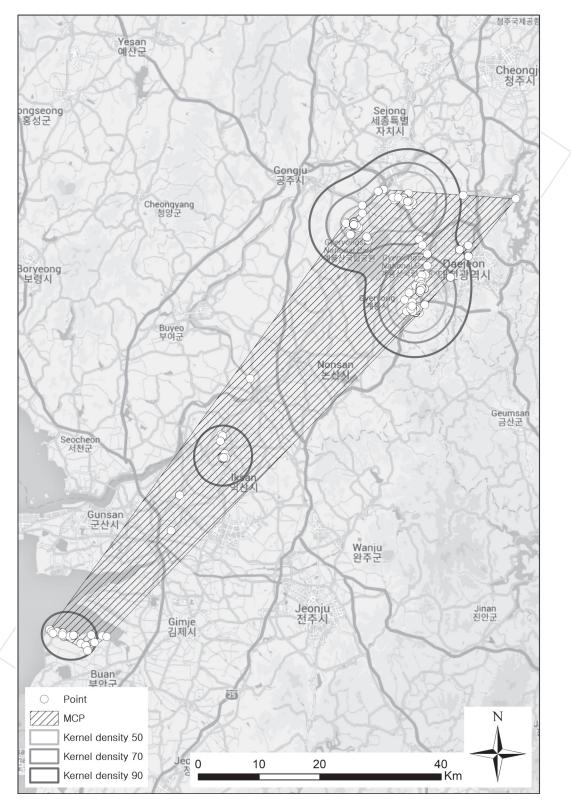
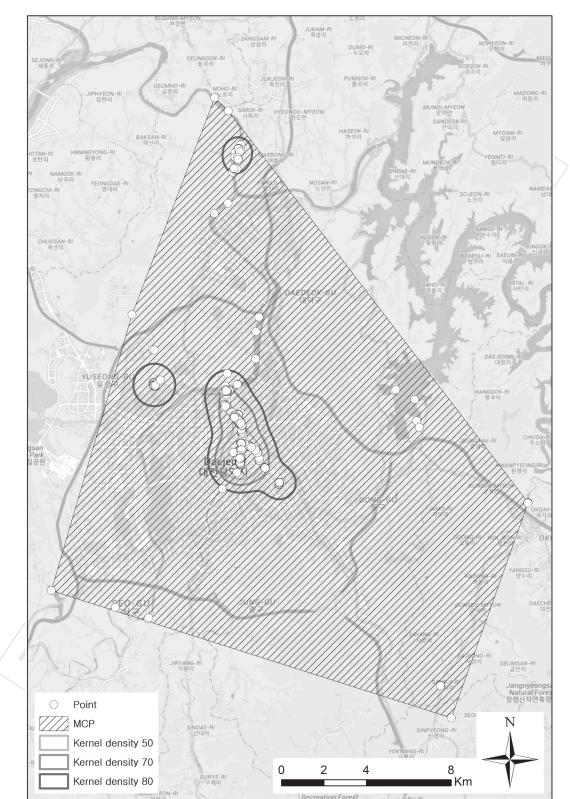
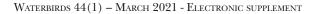


Figure A2. Grey Heron 1502 breeding home range in Republic of Korea, 15 March - 13 July 2016 (MCP = 1372.1 km2; KDE: 90% = 755.7 km2, 70% = 352.2 km2, 50% = 194.2).



WATERBIRDS 44(1) – March 2021 - Electronic supplement

Figure A3. Grey Heron 1503 breeding home range in Republic of Korea, 25 March - 2 September 2016 (MCP = 359.0 km2; KDE: 90% = 21.3 km2, 70% = 8.1 km2, 50% = 3.8).



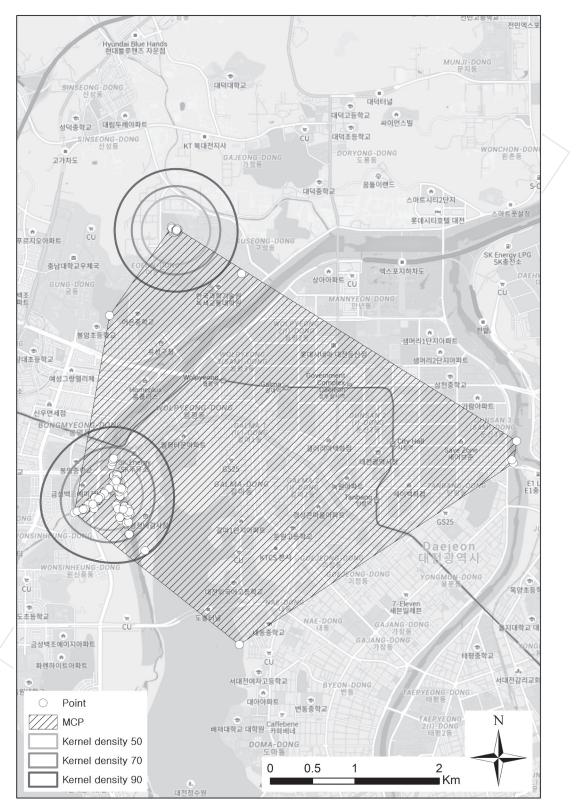


Figure A4. Grey Heron 1504 breeding home range in Republic of Korea, 25 March - 24 May 2016 (MCP = 14.3 km2; KDE: 90% = 3.7 km2, 70% = 1.8 km2, 50% = 1.1).